- collaborative Protection Profile for Full Drive
 Encryption Authorization Acquisition
 - February 1, 2019

1 Acknowledgements

- 2 This collaborative Protection Profile (cPP) was developed by the Full Drive Encryption
- 3 international Technical Community with representatives from industry, Government agencies,
- 4 Common Criteria Test Laboratories, and members of academia.

0. Preface

1

2 **0.1** Objectives of Document

- 3 This document presents the Common Criteria (CC) collaborative Protection Profile (cPP) to
- 4 express the security functional requirements (SFRs) and security assurance requirements
- 5 (SARs) for Full Drive Encryption Authorization Acquisition. The Evaluation Activities that
- 6 specify the actions the evaluator performs to determine if a product satisfies the SFRs captured
- 7 within this cPP are described in the Supporting Document (Mandatory Technical Document)
- 8 Full Drive Encryption: Authorization Acquisition, February 2019.
- 9 A complete FDE solution requires both an Authorization Acquisition component and
- 10 Encryption Engine component. A product may provide the entire solution and claim
- 11 conformance to this cPP (Full Drive Encryption: Authorization Acquisition (FDE-AA)), and
- the Full Drive Encryption: Encryption Engine (FDE-EE) cPP.
- However, because the FDE-AA/EE Protection Profile suite is in its infancy, it is not yet
- possible to mandate that all dependent products will conform to a cPP. Non-validated
- dependent products (i.e., EE) may be considered to be an acceptable part of the Operational
- 16 Environment for the AA TOE/product on a case-by-case basis as determined by the relevant
- 17 national scheme.
- 18 The FDE iTC intends to develop guidance for developers whose products provide both
- components (i.e., an AA and EE) to aid them in developing a Security Target (ST) that can
- claim conformance to both FDE cPPs. One important aspect to note is:
- 21 Note to ST authors: There is a selection in the ASE_TSS that must be completed. One
- 22 cannot simply reference the SARs in this cPP.

23 **0.2** Scope of Document

- 24 The scope of the cPP within the development and evaluation process is described in the
- 25 Common Criteria for Information Technology Security Evaluation. In particular, a cPP defines
- 26 the IT security requirements of a technology specific type of TOE and specifies the functional
- and assurance security requirements to be met by a compliant TOE.

28 **0.3** Intended Readership

- 29 The target audiences of this cPP are developers, CC consumers, system integrators, evaluators
- and schemes.

0.4 Related Documents

2 Protection Profiles

1

- 3 [FDE EE] collaborative Protection Profile for Full Drive Encryption Encryption Engine,
- 4 Version 2.0 + Errata 20190201, February 1, 2019

5 Common Criteria¹

[CC1]	Common Criteria for Information Technology Security Evaluation, Part 1: Introduction and General Model, CCMB-2017-04-001, Version 3.1 Revision 5, April 2017.
[CC2]	Common Criteria for Information Technology Security Evaluation, Part 2: Security Functional Components, CCMB-2017-04-002, Version 3.1 Revision 5, April 2017.
[CC3]	Common Criteria for Information Technology Security Evaluation, Part 3: Security Assurance Components, CCMB-2017-04-003, Version 3.1 Revision 5, April 2017.
[CEM]	Common Methodology for Information Technology Security Evaluation,

Evaluation Methodology, CCMB-2017-04-004, Version 3.1, Revision 5, April 2017.

[SD] Supporting Document (Mandatory Technical Document), Full Drive Encryption: Authorization Acquisition, February 2019

¹ For details see http://www.commoncriteriaportal.org/

1 **0.5 Revision History**

Version	Date	Description
0.1	August 26, 2014	Initial Release for iTC review
0.2	September 5, 2014	Draft published for Public review
0.14	October 17, 2014	Incorporated comments received from the Public review
1.0	January 26, 2015	Incorporated comments from CCDB review
1.5	September 22, 2015	Revised based on additional use cases developed by iTC
2.0	September 09, 2016	Incorporated comments received from the public review, and also updated the Key Destruction section and AVA_VAN.
2.0 + Errata 20190201	February 1, 2019	Updated to reflect CC Part 3 evaluation findings and FDE Interpretation Team [FIT] rulings

Contents

2	Αc	cknowl	edgements	2
3	0	Prefac	ce	3
4	٠.	0.1	Objectives of Document	
5		0.2	Scope of Document	
6		0.3	Intended Readership	
7		0.4	Related Documents	
8			ction Profiles	
9			non Criteria	
10		0.5	Revision History	
			•	
11	1.		troduction	
12		1.1	PP Reference Identification	
13		1.2	Introduction to the FDE Collaborative Protection Profiles (cPPs) Effort	
14		1.3	Implementations	
15		1.4	Target of Evaluation (TOE) Overview	
16			1.4.1 Authorization Acquisition Introduction	
17			1.4.2 Authorization Acquisition Security Capabilities	
18			1.4.3 Interface/Boundary	
19		1.5	The TOE and the Operational/Pre-Boot Environments	
20		1.6	TOE Use Case	14
21	2.	CC C	onformance Claims	15
22			ity Problem Definition	
23	٥.	3.1	Threats	
23 24		3.1	Assumptions	
2 4 25		3.3	Organizational Security Policy	
			• •	
26	4.		ity Objectives	
27		4.1	Security Objectives for the Operational Environment	22
28	5.	Secur	ity Functional Requirements	24
29		5.1	Conventions	
30		5.2	SFR Architecture	
31		5.3	Class: Cryptographic Support (FCS)	
32			FCS_AFA_EXT.1 Authorization Factor Acquisition	
33			FCS_AFA_EXT.2 Timing of Authorization Factor Acquisition	
34			FCS_CKM.4(a) Cryptographic Key Destruction (Power Management)	
35			FCS_CKM.4(d) Cryptographic Key Destruction (Software TOE, 3 rd Party Storage)	
36			FCS_CKM_EXT.4(a) Cryptographic Key and Key Material Destruction (Destruction Timing)	
37			FCS_CKM_EXT.4(b) Cryptographic Key and Key Material Destruction (Power Management)	
38			FCS_KYC_EXT.1 Key Chaining (Initiator)	
39			FCS_SNI_EXT.1 Cryptographic Operation (Salt, Nonce, and Initialization Vector Generation)	
40		5.4	Class: Security Management (FMT)	
41			FMT_MOF.1 Management of Functions Behavior	
42			FMT_SMF.1 Specification of Management Functions	
43			FMT_SMR.1 Security Roles	
44		5.5	Class: Protection of the TSF (FPT)	
45			FPT_KYP_EXT.1 Protection of Key and Key Material	
46			FPT_PWR_EXT.1 Power Saving States	
47			FPT_PWR_EXT.2 Timing of Power Saving States	
48			FPT_TUD_EXT.1 Trusted Update	
	_	C		
49 50	6.		ity Assurance Requirements	
50 51		6.1	ASE: Security Target	
51		6.2	ADV: Development	
52			6.2.1 Basic Functional Specification (ADV_FSP.1)	34

1	6.3	AGD: Guidance Documentation	
2		6.3.1 Operational User Guidance (AGD_OPE.1)	35
3		6.3.2 Preparative Procedures (AGD_PRE.1)	35
4	6.4	Class ALC: Life-cycle Support	
5		6.4.1 Labelling of the TOE (ALC_CMC.1)	
6		6.4.2 TOE CM Coverage (ALC_CMS.1)	
7	6.5	Class ATE: Tests	
8		6.5.1 Independent Testing – Conformance (ATE_IND.1)	
9	6.6	Class AVA: Vulnerability Assessment	
10	0.0	6.6.1 Vulnerability Survey (AVA_VAN.1)	
11		x A: Optional Requirements	
12	A.1	Internal Cryptographic Implementation	
13	A.2	TSF Self-Testing	
14		FPT_TST_EXT.1 TSF Testing	38
15	Appendi	x B: Selection-Based Requirements	39
16		Class: Cryptographic Support (FCS)	
17		FCS_CKM.1(a) Cryptographic Key Generation (Asymmetric Keys)	
18		FCS_CKM.1(b) Cryptographic Key Generation (Symmetric Keys)	
19		FCS_COP.1(a) Cryptographic Operation (Signature Verification)	
20		FCS_COP.1(b) Cryptographic Operation (Hash Algorithm)	
21		FCS_COP.1(c) Cryptographic Operation (Keyed Hash Algorithm)	
22		FCS_COP.1(d) Cryptographic Operation (Key Wrapping)	
23		FCS_COP.1(e) Cryptographic Operation (Key Wrapping)	
24		FCS_COP.1(f) Cryptographic Operation (AES Data Encryption/Decryption)	
25		FCS_COP.1(g) Cryptographic Operation (Key Encryption)	
26		FCS_KDF_EXT.1 Cryptographic Key Derivation	
20 27		FCS_PCC_EXT.1 Cryptographic Rey Derivation FCS_PCC_EXT.1 Cryptographic Password Construct and Conditioning	
28		FCS_RBG_EXT.1 Cryptographic Operation (Random Bit Generation)	
29 29		FCS_SMC_EXT.1 Submask Combining	
29 30		FCS_VAL_EXT.1 Validation	
31		x C: Extended Component Definitions	
32		ackground and Scope	
33	C.2 E	xtended Component Definitions	
34		FCS_AFA_EXT Authorization Factor Acquisition	46
35		FCS_CKM_EXT Cryptographic Key Management	48
36		FCS_KDF_EXT Cryptographic Key Derivation	49
37		FCS_KYC_EXT Key Chaining	50
38		FCS_PCC_EXT Cryptographic Password Construction and Conditioning	
39		FCS_RBG_EXT Random Bit Generation	
40		FCS SMC EXT Submask Combining	
41		FCS_SNI_EXT Cryptographic Operation (Salt, Nonce, and Initialization Vector Generation)	
12		FPT_KYP_EXT Key and Key Material Protection	
13		FPT PWR EXT Power Management	
14		FPT_TST_EXT TSF Testing.	
15		FPT_TUD_EXT Trusted Update	
		.	
1 6		x D: Entropy Documentation and Assessment	
1 7		Design Description	
1 8		Entropy Justification	
1 9		Operating Conditions	
50	D.4 F	Health Testing	64
51	Appendi	x E: Key Management Description	65
52	* *	x F: Glossary	
1	Appendix	X 1°. Otossat y	07

collaborative Protection Profile for Full Drive Encryption – Authorization Acquisition

1	Appendix G: Acronyms	. 69
2	Appendix H: References	.71
_		

Figures / Tables Figure 1: FDE components 10

1. PP Introduction

PP Reference Identification 2 1.1

- 3 PP Reference: collaborative Protection Profile for Full Drive Encryption – Authorization
- 4 Acquisition

1

- 5 PP Version: 2.0 + Errata 20190201
- 6 PP Date: February 1, 2019

7 1.2 Introduction to the FDE Collaborative Protection Profiles (cPPs)

- **Effort** 8
- 9 The purpose of the first set of Collaborative Protection Profiles (cPPs) for Full Drive
- Encryption (FDE): Authorization Acquisition (AA) and Encryption Engine (EE) is to provide 10
- 11 requirements for Data-at-Rest protection for a lost device that contains storage. These cPPs
- allow FDE solutions based in software and/or hardware to meet the requirements. The form 12
- 13 factor for a storage device may vary, but could include: system hard drives/solid state drives in
- 14 servers, workstations, laptops, mobile devices, tablets, and external media. A hardware solution
- 15 could be a Self-Encrypting Drive or other hardware-based solutions; the interface (USB,
- SATA, etc.) used to connect the storage device to the host machine is outside the scope of this 16
- 17 cPP.
- 18 Full Drive Encryption encrypts all data (with certain exceptions) on the storage device and
- 19 permits access to the data only after successful authorization to the FDE solution. The
- 20 exceptions include the necessity to leave a portion of the storage device (the size may vary
- based on implementation) unencrypted for such things as the Master Boot Record (MBR) or 21
- 22 other AA/EE pre-authentication software. These FDE cPPs interpret the term "full drive
- 23 encryption" to allow FDE solutions to leave a portion of the storage device unencrypted so
- 24 long as it contains plaintext user or plaintext authorization data.
- 25 Since the FDE cPPs support a variety of solutions, two cPPs describe the requirements for the
- FDE components shown in Figure 1. 26



Figure 1: FDE components

- 28 The FDE cPP - Authorization Acquisition describes the requirements for the Authorization
- 29 Acquisition piece and details the security requirements and assurance activities necessary to
- 30 interact with a user and result in the availability of sending a Border Encryption Value (BEV)
- 31 to the Encryption Engine.

- 1 The FDE cPP Encryption Engine describes the requirements for the Encryption Engine piece
- 2 and details the necessary security requirements and assurance activities for the actual
- 3 encryption/decryption of the data by the DEK. Each cPP will also have a set of core
- 4 requirements for management functions, proper handling of cryptographic keys, updates
- 5 performed in a trusted manner, audit and self-tests.
- 6 This TOE description defines the scope and functionality of the Authorization Acquisition, and
- 7 the Security Problem Definition describes the assumptions made about the operating
- 8 environment and the threats to the AA that the cPP requirements address.

9 1.3 Implementations

- 10 Full Drive Encryption solutions vary with implementation and vendor combinations.
- 11 Therefore, vendors will evaluate products that provide both components of the Full Disk
- 12 Encryption Solution (AA and EE) against both cPPs could be done in a single evaluation
- with one ST. A vendor that provides a single component of a FDE solution would only evaluate
- 14 against the applicable cPP. The FDE cPP is divided into two documents to allow labs to
- independently evaluate solutions tailored to one cPP or the other. When a customer acquires
- an FDE solution, they will either obtain a single vendor product that meets the AA + EE cPPs
- or two products, one of which meets the AA and the other of which meets the EE cPPs.
- 18 The table below illustrates a few *examples* for certification.

19

20

Table 1: Examples of cPP Implementations

Implementation	cPP	Description
Host	AA	Host software provides the interface to a self-encrypting drive
Self-Encrypting	EE	A self-encrypting drive used in combination with separate host
Drive (SED)		software
Software FDE	AA + EE	A software full drive encryption solution
H-ibai d	AA + EE	A single vendor's combination of hardware (e.g. hardware encryption
Hybrid	AA + EE	engine, cryptographic co-processor) and software

1.4 Target of Evaluation (TOE) Overview

- 21 The Target of Evaluation (TOE) for this cPP (Authorization Acquisition) may be either a Host
- software solution that manages a HW Encryption Engine (e.g. a SED) or as part of a combined
- evaluation of this cPP and the Encryption Engine cPP for a vendor that is providing a solution
- that includes both components.

- 1 The following sections provide an overview of the functionality of the FDE AA as well as the
- 2 security capabilities.

3 1.4.1 Authorization Acquisition Introduction

- 4 The Authorization Acquisition sends a Border Encryption Value (BEV), which could be a Key
- 5 Encryption Key (KEK), a Key Releasing Key (KRK), or some other type of key to the
- 6 Encryption Engine. The EE does not have to use this value directly as the key to decrypt or
- 7 release the DEK. It may use it as part of a scheme that uses other intermediate keys to eventually
- 8 protect the DEK. A KEK wraps other keys, notably the DEK or other intermediary keys which

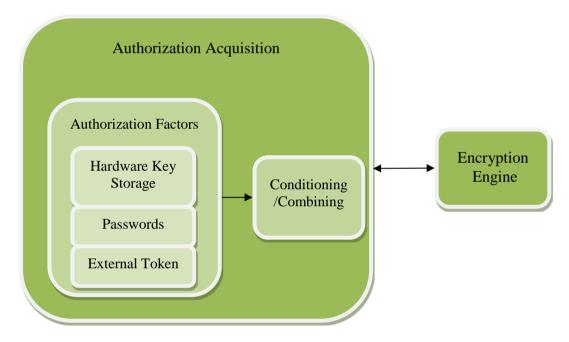


Figure 2: Authorization Acquisition Details

- 9 chain to the DEK. Key Releasing Keys (KRKs) authorize the EE to release either the DEK or
- 10 other intermediary keys which chain to the DEK. Figure 2 illustrates the components within
- 11 AA and its relationship with EE.
- 12 Authorization factors may be unique to individual users or may be used by a group of
- individuals. In other words, the EE requires authorization factors from the AA to establish that
- 14 the possessor of the authorization factor belongs to the community of users authorized to access
- information stored on the storage device (and does not require specific user authorization).
- Examples of authorization factors include, but are not limited to, passwords, passphrases, or
- 17 randomly generated values stored on USB tokens or a pin to release a key on hardware storage
- media such as a Trusted Platform Module (TPM).

1.4.2 Authorization Acquisition Security Capabilities

- 2 The AA collects authorization factors which the EE uses to access data on the storage device
- and perform a variety of management functions. Depending on the type of authorization factor,
- 4 the AA may condition them further. For example, it may apply an approved password-based
- 5 key derivation function (e.g. PBKDF2) on passwords. An external token containing a randomly
- 6 generated value of sufficient strength may require no further conditioning on the authorization
- 7 factors. The AA may then combine one or more authorization factors in such a way that
- 8 maintains the strength of both factors.
- 9 The AA serves as the main management interface to the EE. However, the EE may also offer
- management functionality. The requirements in the EE cPP address how the EE should handle
- these features. The management functionality may include the ability to send commands to the
- 12 EE such as changing a DEK, setting up new users, managing KEKs and other intermediate
- keys, and performing a key sanitization (e.g. overwrite of the DEK). It may also forward
- commands that partition the drive for use by multiple users. However, this document defers the
- management of partitions and assumes that administrators will only provision and manage the
- data on whole drives.

1

17 **1.4.3 Interface/Boundary**

- 18 The interface and boundary between the AA and the EE will vary based on the implementation.
- 19 If one vendor provides the entire FDE solution, then it is may choose to not implement an
- 20 interface between the AA and EE components. If a vendor provides a solution for one of the
- 21 components, then the assumptions below state that the channel between the two components is
- 22 sufficiently secure. Although standards and specifications exist for the interface between AA
- 23 and EE components, the cPP does not require vendors to follow the standards in this version.

24 1.5 The TOE and the Operational/Pre-Boot Environments

- 25 The environment in which the AA functions may differ depending on the boot stage of the
- 26 platform in which it operates, see Figure 3. Depending on the solution's archiecture, aspects of
- 27 provisioning, initialization, and authorization may be performed in the Pre-Boot environment,
- 28 while encryption, decryption and management functionality are likely performed in the
- 29 Operating System environment. In non-software solutions, encryption/decryption starts in Pre-
- 30 OS environment and continues into OS present environment.
- In the Operating System environment, the Authorization Acquisition has the full range of
- 32 services available from the operating system (OS), including hardware drivers, cryptographic
- 33 libraries, and perhaps other services external to the TOE.
- 34 The Pre-Boot environment is much more constrained with limited capabilities. This
- 35 environment turns on the minimum number of peripherals and loads only those drivers
- 36 necessary to bring the platform from a cold start to executing a fully functional operating
- 37 system with running applications.

1 The AA TOE may include or leverage features and functions within the operational environment.

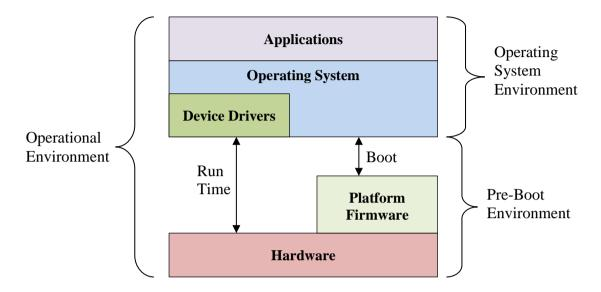


Figure 3: Operational Environment

4 1.6 TOE Use Case

- 5 The use case for a product conforming to the FDE cPPs is to protect data at rest on a device
- 6 that is lost or stolen while powered off without any prior access by an adversary. The use case
- 7 where an adversary obtains a device that is in a powered state and is able to make modifications
- 8 to the environment or the TOE itself (e.g., evil maid attacks) is not addressed by these cPPs
- 9 (i.e., FDE-AA and FDE- EE).

2. CC Conformance Claims

- 2 As defined by the references [CC1], [CC2], and [CC3], this cPP conforms to the requirements
- 3 of Common Criteria v3.1, Release 5. This cPP is CC Part 2 extended and CC Part 3 conformant.
- 4 Extended component definitions can be found in Appendix C.
- 5 The methodology applied for the cPP evaluation is defined in [CEM].
- 6 This cPP satisfies the following Assurance Families: APE CCL.1, APE ECD.1, APE INT.1,
- 7 APE_OBJ.1, APE_REQ.1 and APE_SPD.1.
- 8 This cPP does not claim conformance to another PP.
- 9 In order to be conformant to this cPP, a TOE must demonstrate Exact Conformance. Exact
- 10 Conformance is defined as the ST containing all of the requirements in section 5 of this cPP,
- and potentially requirements from Appendix A or Appendix B of this cPP. While iteration is
- allowed, no additional requirements (from the CC parts 2 or 3) are allowed to be included in
- the ST. Further, no requirements in section 5 of this cPP are allowed to be omitted.
- 14 An ST can claim conformance with the FDE-EE in combination with the FDE-AA and still
- 15 maintain exact conformance.
- 16 The FDE Enterprise Management (EM) PP-Module can specify the FDE-AA as a Base-PP for
- use with the FDE-EM in a PP-configuration and can also specify the FDE-AA and FDE-EE as
- a set of Base-PPs for use with the FDE-EM in a PP-configuration.

3. Security Problem Definition

3.1 Threats

1

- 3 This section provides a narrative that describes how the requirements mitigate the mapped
- 4 threats. A requirement may mitigate aspects of multiple threats. A requirement may only
- 5 mitigate a threat in a limited way. Some requirements are optional, either because the TSF fully
- 6 mitigates the threat without the additional requirement(s) being claimed or because the TSF
- 7 relies on its Operational Environment to provide the functionality that is described by the
- 8 optional requirement(s).
- 9 A threat consists of a threat agent, an asset and an adverse action of that threat agent on that
- asset. The threat agents are the entities that put the assets at risk if an adversary obtains a lost
- or stolen storage device. Threats drive the functional requirements for the target of evaluation
- 12 (TOE). For instance, one threat below is T.UNAUTHORIZED DATA ACCESS. The threat
- agent is the possessor (unauthorized user) of a lost or stolen storage device. The asset is the
- data on the storage device, while the adverse action is to attempt to obtain those data from the
- storage device. This threat drives the functional requirements for the storage device encryption
- 16 (TOE) to authorize who can use the TOE to access the hard disk and encrypt/decrypt the data.
- Since possession of the KEK, DEK, intermediate keys, authorization factors, submasks, and
- random numbers or any other values that contribute to the creation of keys or authorization
- factors could allow an unauthorized user to defeat the encryption, this SPD considers key
- 19 factors could allow all ullauthorized user to defeat the elicryption, this SLD considers key
- 20 material equivalent to the data in importance and they appear among the other assets addressed
- 21 below.
- 22 It is important to reemphasize at this point that this collaborative Protection Profile does not
- 23 expect the product (TOE) to defend against the possessor of the lost or stolen hard disk who
- 24 can introduce malicious code or exploitable hardware components into the Target of Evaluation
- 25 (TOE) or the Operational Environment. It assumes that the user physically protects the TOE
- and that the Operational Environment provides sufficient protection against logical attacks.
- 27 One specific area where a conformant TOE offers some protection is in providing updates to
- 28 the TOE; other than this area, though, this cPP mandates no other countermeasures. Similarly,
- 29 these requirements do not address the "lost and found" hard disk problem, where an adversary
- may have taken the hard disk, compromised the unencrypted portions of the boot device (e.g.,
- 31 MBR, boot partition), and then made it available to be recovered by the original user so that
- 32 they would execute the compromised code.
- 33 (T.UNAUTHORIZED_DATA_ACCESS) The cPP addresses the primary threat of
- unauthorized disclosure of protected data stored on a storage device. If an adversary obtains a
- 35 lost or stolen storage device (e.g., a storage device contained in a laptop or a portable external
- 36 storage device), they may attempt to connect a targeted storage device to a host of which they

- 1 have complete control and have raw access to the storage device (e.g., to specified disk sectors,
- 2 to specified blocks).
- 3 [FCS_AFA_EXT.2, FMT_MOF.1, FMT_SMF.1, FMT_SMR.1, FPT_PWR_EXT.1,
- 4 FPT_PWR_EXT.2, FCS_VAL_EXT.1, FPT_TST_EXT.1]
- Rationale: [FCS_AFA_EXT.2] requires authentication to be re-entered upon return from
- a compliant power state. [FMT MOF.1] restricts the ability to modify compliant power
- states to authorized users defined by [FMT_SMR.1]. [FPT_PWR_EXT.1] defines what
- 8 power states are compliant for the TOE. [FPT_PWR_EXT.2] defines conditions in which
- 9 the TOE will enter a compliant power state. These requirements ensure the device is
- secure if lost in a compliant power state.
- 11 [FMT_SMF.1] ensures the TSF provides the functions necessary to manage important
- aspects of the TOE including requests to change and erase the DEK. The correct
- behaviour of all cryptographic functionality is verified through the use of self-tests
- 14 [FPT_TST_EXT.1]. [FCS_VAL_EXT.1] verifies correct authentication and limits
- attempts to decrypt the data.
- 16 (T.KEYING MATERIAL COMPROMISE) Possession of any of the keys, authorization
- factors, submasks, and random numbers or any other values that contribute to the creation of
- 18 keys or authorization factors could allow an unauthorized user to defeat the encryption. The
- 19 cPP considers possession of key material of equal importance to the data itself. Threat agents
- 20 may look for key material in unencrypted sectors of the storage device and on other peripherals
- in the operating environment (OE), e.g. BIOS configuration, SPI flash.
- 22 [FCS_AFA_EXT.1, FCS_AFA_EXT.2, FCS_CKM.4(a), FCS_CKM.4(b),
- FCS CKM EXT.4(a), FCS CKM EXT.4(b), FCS KYC EXT.1, FMT MOF.1,
- 24 FMT_SMF.1, FMT_SMR.1, FPT_KYP_EXT.1, FPT_PWR_EXT.1,
- 25 FPT_PWR_EXT.2, FCS_SNI_EXT.1, FCS_VAL_EXT.1, FPT_TST_EXT.1,
- 26 FCS_CKM.1(a), FCS_CKM.1(b), FCS_COP.1(b), FCS_COP.1(c), FCS_COP.1(d),
- FCS_COP.1(e), FCS_COP.1(f), FCS_COP.1(g), FCS_KDF_EXT.1, FCS_PCC_EXT.1,
- FCS RBG EXT.1, FCS SMC EXT.1
- 29 Rationale: The keying material that threat agents may attempt to compromise are
- generated as specified by [FCS CKM.1(a) and (b)], both of which are generated properly
- via [FCS_RBG_EXT.1]. One or more submasks [FCS_AFA_EXT.1] may be combined
- 32 [FCS_SMC_EXT.1] and/or chained [FCS_KYC_EXT.1] to produce the BEV. The key
- chain can be maintained by several methods, including:
- Key derivation [FCS_KDF_EXT.1]
- Key wrapping [FCS_COP.1(d)]
- Key combining [FCS SMC EXT.1]
- Key transport [FCS_COP.1(e)]
- Key encryption [FCS_COP.1(g)]

- These requirements ensure the BEV is properly generated and protected. Proper 1 generation of salts, nonces, and IVs [FCS SNI EXT.1] ensures conditioning of 2 3 authentication factors and to support cryptographic functions requiring their use (such as 4 symmetric key generation and AES encryption and decryption using Galois/Counter 5 Mode [GCM]). FCS VAL EXT.1 defines methods for validation of keying material such as hashing [FCS COP.1(b)], keyed-hash message authentication [FCS COP.1(c)], and 6 7 decrypting a known value with the keying material [FCS_COP.1(f)]. Key data can also be protected using submask combining [FCS_SMC_EXT.1] which can also be done 8 9 using a hash function. The correct behavior of all cryptographic functionality is verified through the use of self-tests [FPT TST EXT.1]. 10
- 11 FPT_KYP_EXT.1 ensures unwrapped key material is not stored in non-volatile memory 12 and [FCS_CKM_EXT.4(a)] along with [FCS_CKM.4(a)] ensures proper key material
- 13 destruction; minimizing the exposure of plaintext keys and key material.
- 14 Secure power management is essential to ensuring that power saving states cannot be used by an attacker to access plaintext keying material. The TSF defines Compliant power 15 16 saving states [FPT PWR EXT.1] that encrypt or destroy [FCS CKM.4(b), FCS_CKM_EXT.4(b)] all keying material when entered by various conditions 17 [FPT PWR EXT.2]. This material is not decrypted until a valid authorization factor is 18 provided [FCS_AFA_EXT.2]. FMT_MOF.1 restricts the ability to modify compliant 19 20 power states to authorized users, defined by FMT SMR.1.
- 21 FMT_SMF.1 ensures the TSF provides the functions necessary to manage important 22 aspects of the TOE including generating and configuring authorization factors and the 23 power saving states that the TSF uses.
- 24 (T.AUTHORIZATION_GUESSING) Threat agents may exercise host software to repeatedly 25 guess authorization factors, such as passwords and PINs. Successful guessing of the 26 authorization factors may cause the TOE to release BEV or otherwise put it in a state in which it discloses protected data to unauthorized users. 27
- 28 [FCS AFA EXT.1, FCS SNI EXT.1, FCS PCC EXT.1, FCS SMC EXT.1 29 FCS_VAL_EXT.1]
- 30 Rationale: [FCS VAL EXT.1] requires several options for enforcing validation, such as 31 key sanitization of the DEK or when a configurable number of failed validation attempts 32 is reached within a 24 hour period. This mitigates brute force attacks against authorization 33 factors such as passwords and pins.
- 34 [FCS_AFA_EXT.1] requires a set of authorization factors that will be difficult to guess, 35 user provides factors are conditioned [FCS_PCC_EXT.1] to increase the cost of repeatedly guessing a user provided value. [FCS_SNI_EXT.1] requires proper salts, 36 which will prevent pre-computed attacks. FCS_SMC_EXT.1 allows for multifactor 37 38 authentication options, further increasing the difficulty of guessing a authentication factor.

- 1 (T.KEYSPACE_EXHAUST) Threat agents may perform a cryptographic exhaust against the
- 2 key space. Poorly chosen encryption algorithms and/or parameters allow attackers to exhaust
- 3 the key space through brute force and give them unauthorized access to the data.
- 4 [FCS_KYC_EXT.1, FCS_CKM.1(a), FCS_CKM.1(b), FCS_RBG_EXT.1]
- Rationale: [FCS CKM.1(a) and (b)] and [FCS RBG EXT.1] ensure cryptographic keys
- are random and of an appropriate strength/length to make exhaustion attempts
- 7 cryptographically difficult and cost prohibitive. [FCS_KYC_EXT.1] ensures all keys
- 8 protecting the BEV are of the same strength.
- 9 (T.UNAUTHORIZED_UPDATE) Threat agents may attempt to perform an update of the
- product which compromises the security features of the TOE. Poorly chosen update protocols,
- signature generation and verification algorithms, and parameters may allow attackers to install
- software and/or firmware that bypasses the intended security features and provides them
- 13 unauthorized access to data.
- 14 [FCS_COP.1(a) (optional), FMT_SMF.1, FPT_TUD_EXT.1]
- Rationale: FPT_TUD_EXT.1 provides authorized users the ability to query the current
- version of the TOE software/firmware, initiate updates, and verify updates prior to
- installation using a manufacturer digital signature. FCS COP.1(a) defines the signature
- function that is used to verify updates.
- 19 FMT_SMF.1 ensures the TSF provides the functions necessary to manage important
- behavior of the TOE which includes the initiation of system firmware/software updates.

21 **3.2** Assumptions

- Assumptions that must remain true in order to mitigate the threats appear below:
- 23 (A.INITIAL DRIVE STATE) Users enable Full Drive Encryption on a newly provisioned or
- 24 initialized storage device free of protected data in areas not targeted for encryption. The cPP
- does not intend to include requirements to find all the areas on storage devices that potentially
- 26 contain protected data. In some cases, it may not be possible for example, data contained in
- 27 "bad" sectors.
- While inadvertent exposure to data contained in bad sectors or un-partitioned space is unlikely,
- 29 one may use forensics tools to recover data from such areas of the storage device.
- 30 Consequently, the cPP assumes bad sectors, un-partitioned space, and areas that must contain
- 31 unencrypted code (e.g., MBR and AA/EE pre-authentication software) contain no protected
- 32 data.
- 33 [OE.INITIAL_DRIVE_STATE]
- 34 (A.SECURE_STATE) Upon the completion of proper provisioning, the drive is only assumed
- 35 secure when in a powered off state up until it is powered on and receives initial authorization.

1 [OE.POWER_DOWN] 2 (A.TRUSTED_CHANNEL) Communication among and between product components (e.g., 3 AA and EE) is sufficiently protected to prevent information disclosure. In cases in which a single product fulfils both cPPs, then the communication between the components does not 4 extend beyond the boundary of the TOE (e.g., communication path is within the TOE 5 6 boundary). In cases in which independent products satisfy the requirements of the AA and EE, the physically close proximity of the two products during their operation means that the threat 7 agent has very little opportunity to interpose itself in the channel between the two without the 8 9 user noticing and taking appropriate actions. 10 [OE.TRUSTED CHANNEL] 11 (A.TRAINED USER) Authorized users follow all provided user guidance, including keeping 12 password/passphrases and external tokens securely stored separately from the storage device 13 and/or platform. 14 [OE.PASSPHRASE_STRENGTH, OE.POWER_DOWN, OE.SINGLE_USE_ET, 15 OE.TRAINED USERS] 16 (A.PLATFORM STATE) The platform in which the storage device resides (or an external storage device is connected) is free of malware that could interfere with the correct operation 17 18 of the product. 19 [OE.PLATFORM STATE] 20 (A.SINGLE_USE_ET) External tokens that contain authorization factors are used for no other 21 purpose than to store the external token authorization factors. 22 [OE.SINGLE_USE_ET] 23 (A.POWER_DOWN) The user does not leave the platform and/or storage device unattended 24 until all volatile memory is cleared after a power-off, so memory remnant attacks are infeasible. 25 Authorized users do not leave the platform and/or storage device in a mode where sensitive 26 information persists in non-volatile storage (e.g., lock screen). Users power the platform and/or 27 storage device down or place it into a power managed state, such as a "hibernation mode". 28 [OE.POWER DOWN] 29 (A.PASSWORD_STRENGTH) Authorized administrators ensure password/passphrase authorization factors have sufficient strength and entropy to reflect the sensitivity of the data 30 31 being protected. 32 [OE.PASSPHRASE_STRENGTH]

- 1 (A.PLATFORM_I&A) The product does not interfere with or change the normal platform
- 2 identification and authentication functionality such as the operating system login. It may
- 3 provide authorization factors to the operating system's login interface, but it will not change or
- 4 degrade the functionality of the actual interface.
- 5 [OE.PLATFORM_I&A]
- 6 (A.STRONG_CRYPTO) All cryptography implemented in the Operational Environment and
- 7 used by the product meets the requirements listed in the cPP. This includes generation of
- 8 external token authorization factors by a RBG.
- 9 [OE.STRONG_ENVIRONMENT_CRYPTO]
- 10 (A.PHYSICAL) The platform is assumed to be physically protected in its Operational
- 11 Environment and not subject to physical attacks that compromise the security and/or interfere
- with the platform's correct operation.
- 13 [OE.PHYSICAL]

14 3.3 Organizational Security Policy

15 There are no organizational security policies addressed by this cPP.

4. Security Objectives

2 4.1 Security Objectives for the Operational Environment

- 3 The Operational Environment of the TOE implements technical and procedural measures to
- 4 assist the TOE in correctly providing its security functionality. This part wise solution forms
- 5 the security objectives for the Operational Environment and consists of a set of statements
- 6 describing the goals that the Operational Environment should achieve.
- 7 (OE.TRUSTED CHANNEL) Communication among and between product components (i.e.,
- 8 AA and EE) is sufficiently protected to prevent information disclosure.
- Rationale: In situations where there is an opportunity for an adversary to interpose
- themselves in the channel between the AA and the EE a trusted channel must be
- established to prevent exploitation. [A.TRUSTED_CHANNEL] assumes the existence
- of a trusted channel between the AA and EE, except for when the boundary is within and
- does not breach the TOE or is in such close proximity that a breach is not possible without
- 14 detection.

- 15 (OE.INITIAL_DRIVE_STATE) The OE provides a newly provisioned or initialized storage
- device free of protected data in areas not targeted for encryption.
- 17 Rationale: Since the cPP requires all protected data to encrypted A.
- 18 INITIAL_DRIVE_STATE assumes that the initial state of the device targeted for FDE is
- 19 free of protected data in those areas of the drive where encryption will not be invoked
- 20 (e.g., MBR and AA/EE pre-authentication software). Given this known start state, the
- 21 product (once installed and operational) ensures partitions of logical blocks of user
- 22 accessible data is protected.
- 23 (OE.PASSPHRASE_STRENGTH) An authorized administrator will be responsible for
- ensuring that the passphrase authorization factor conforms to guidance from the Enterprise
- using the TOE.
- Rationale: Users are properly trained [A.TRAINED_USER] to create authorization
- factors that conform to administrative guidance.
- 28 (OE.POWER_DOWN) Volatile memory is cleared after power-off so memory remnant attacks
- are infeasible.
- Rationale: Users are properly trained [A.TRAINED_USER] to not leave the storage
- device unattended until powered down or placed in a managed power state such as
- 32 "hibernation mode". A.POWER_DOWN stipulates that such memory remnant attacks
- are infeasible given the device is in a powered-down or "hibernation mode" state.
- 34 (OE.SINGLE USE ET) External tokens that contain authorization factors will be used for no
- 35 other purpose than to store the external token authorization factor.

Rationale: Users are properly trained [A.TRAINED_USER] to use external token 1 2 authorization factors as intended and for no other purpose. 3 (OE.STRONG ENVIRONMENT CRYPTO) The Operating Environment will provide a cryptographic function capability that is commensurate with the requirements and capabilities 4 5 of the TOE and Appendix A. Rationale: All cryptography implemented in the Operational Environment and used by 6 the product meets the requirements listed in this cPP [A.STRONG_CRYPTO]. 7 8 (OE.TRAINED USERS) Authorized users will be properly trained and follow all guidance for 9 securing the TOE and authorization factors. 10 Rationale: Users are properly trained [A.TRAINED_USER] to create authorization 11 factors that conform to guidance, not store external token authorization factors with the device, and power down the TOE when required (OE.PLATFORM_STATE) The 12 platform in which the storage device resides (or an external storage device is connected) 13 14 is free of malware that could interfere with the correct operation of the product. 15 A platform free of malware [A.PLATFORM STATE] prevents an attack vector that could potentially interfere with the correct operation of the product. 16 (OE.PLATFORM_STATE) The platform in which the storage device resides (or an external 17 storage device is connected) is free of malware that could interfere with the correct operation 18 of the product. 19 20 Rationale: A platform free of malware [A.PLATFORM_STATE] prevents an attack 21 vector that could potentially interfere with the correct operation of the product. 22 (OE.PLATFORM_I&A) The Operational Environment will provide individual user 23 identification and authentication mechanisms that operate independently of the authorization 24 factors used by the TOE. 25 Rationale: While the product may provide authorization factors to the Operating system's 26 login interface, it must not change or degrade the functionality of the actual interface. 27 A.PLATFORM_I&A requires that the product not interfere or change the normal platform I&A functionality. 28 29 (OE.PHYSICAL) The Operational Environment will provide a secure physical computing space such than an adversary is not able to make modifications to the environment or to the 30 31 TOE itself. 32 Rationale: As stated in section 1.6, the use case for this cPP is to protect data at rest on a device where the adversary receives it in a powered off state and has no prior access. 33

5. Security Functional Requirements

- 2 The individual security functional requirements are specified in the sections below. Based on
- 3 selections made in these SFRs it will also be necessary to include some of the selection-based
- 4 SFRs in Appendix B. Additional optional SFRs may also be adopted from those listed in
- 5 Appendix A for those functions that are provided by the TOE instead of its Operational
- 6 Environment.

1

- 7 The Evaluation Activities defined in [SD] describe actions that the evaluator will take in order
- 8 to determine compliance of a particular TOE with the SFRs. The content of these Evaluation
- 9 Activities will therefore provide more insight into deliverables required from TOE Developers.

10 **5.1 Conventions**

- 11 The conventions used in descriptions of the SFRs are as follows:
- Assignment: Indicated with *italicized text*;
- Refinement made by PP author: Indicated with **bold text** or strikethroughs for text that is added to or removed from the original SFR—when the refinement operation substitutes text, only the added text is included;
- Selection: Indicated with underlined text;
- Assignment within a Selection: Indicated with *italicized and underlined text*;
- Iteration: Indicated by appending the SFR with parentheses that contain a letter that is unique for each iteration, e.g. (a), (b), (c) and/or with a slash (/) followed by a descriptive string for the SFR's purpose, e.g. /Server.
- 21 SFR text that is bold, italicized, and underlined indicates that the original SFR defined an
- 22 assignment operation but the PP author completed that assignment by redefining it as a
- selection operation, which is also considered to be a refinement of the original SFR.
- 24 If the selection or assignment is to be completed by the ST author, it is preceded by 'selection:'
- or 'assignment:'. If the selection or assignment has been completed by the PP author and the
- 26 ST author does not have the ability to modify it, the proper formatting convention is applied
- but the preceding word is not included. The exception to this is if the SFR definition includes
- 28 multiple options in a selection or assignment and the PP has excluded certain options but at
- 29 least two remain. In this case, the selection or assignment operations that are not permitted by
- 30 this PP were removed without applying additional formatting and the 'selection:' or
- 31 'assignment:' text is preserved to show that the ST author still has the ability to choose from
- 32 the reduced set of options.
- 33 Extended SFRs (i.e. those SFRs that are not defined in CC Part 2) are identified by having a
- label '_EXT' at the end of the SFR name.

5.2 SFR Architecture

1

3

2 The following table lists the SFRs that are mandated by this cPP.

Table 2: TOE Security Functional Requirements

Functional Class	Functional Components
	FCS_AFA_EXT.1 Authorization Factor Acquisition
	FCS_AFA_EXT.2 Timing of Authorization Factor Acquisition
	FCS_CKM.4(a) Cryptographic Key Destruction (Power Management)
	FCS_CKM.4(d) Cryptographic Key Destruction (Software TOE, 3 rd
	Party Storage)
Cryptographic Support (FCS)	FCS_CKM_EXT.4(a) Cryptographic Key and Key Material Destruction
	(Destruction Timing)
	FCS_CKM_EXT.4(b) Cryptographic Key and Key Material Destruction
	(Power Management)
	FCS_KYC_EXT.1 Key Chaining (Initiator)
	FCS_SNI_EXT.1 Cryptographic Operation (Salt, Nonce, and
	Initialization Vector Generation)
	FMT_MOF.1 Management of Functions Behavior
Security Management (FMT)	FMT_SMF.1 Specification of Management Functions
	FMT_SMR.1 Security Roles
	FPT_KYP_EXT.1 Protection of Key and Key Material
Protection of the TSF (FPT)	FPT_PWR_EXT.1 Power Saving States
riolection of the 1SF (FP1)	FPT_PWR_EXT.2 Timing of Power Saving States
	FPT_TUD_EXT.1 Trusted Update

4 5.3 Class: Cryptographic Support (FCS)

- 5 FCS_AFA_EXT.1 Authorization Factor Acquisition
- 6 **FCS AFA EXT.1.1** The TSF shall accept the following authorization factors: [selection:
- a submask derived from a password authorization factor conditioned as defined in FCS_PCC_EXT.1,
 - an external Smartcard factor that is at least the same bit-length as the DEK, and is protecting a submask that is [selection: generated by the TOE (using the RBG as specified in FCS_RBG_EXT.1), generated by the Host Platform] protected using RSA with key size [selection: 2048 bits, 3072 bits, 4096 bits], with user presence proved by presentation of the smartcard and [selection: none, an OE defined PIN, a configurable PIN].
 - an external USB token factor that is at least the same security strength as the BEV, and is providing a submask generated by the TOE, using the RBG as specified in FCS_RBG_EXT.1,
 - an external USB token factor that is at least the same security strength as the BEV, and is providing a submask generated by the Host Platform
- 20].

9

10

11

12 13

14

15

16 17

18

- 1 Application Note: This requirement specifies what authorization factors the TOE accepts from
- 2 the user. A password entered by the user is one authorization factor that the TOE must be able
- 3 to condition, as specified in FCS_PCC_EXT.1. Another option is a smartcard authorization
- 4 factor, with the differentiating feature being how the value is generated either by the TOE's
- 5 RBG or by the platform. An external USB token may also be used, with the submask value
- 6 generated either by the TOE's RBG or by the platform.
- 7 The TOE may accept any number of authorization factors, and these are categorized as
- 8 "submasks". The ST author selects the authorization factors they support, and there may be
- 9 multiple methods for a selection.
- 10 Use of multiple authorization factors is preferable; if more than one authorization factor is
- 11 used, the submasks produced must be combined using FCS_SMC_EXT.1 specified in Appendix
- 12 A.
- 13 FCS_AFA_EXT.2 Timing of Authorization Factor Acquisition
- 14 **FCS_AFA_EXT.2.1** The TSF shall reacquire the authorization factor(s) specified in
- 15 FCS AFA EXT.1 upon transition from any Compliant power saving state specified in
- 16 FPT_PWR_EXT.1 prior to permitting access to plaintext data.
- 17 **Application Note:** This should be accomplished by clearing keys that are no longer needed so
- 18 that keys must be derived or decrypted again.
- 19 FCS_CKM.4(a) Cryptographic Key Destruction (Power Management)
- 20 FCS CKM.4.1(a) Refinement: The TSF shall [selection: instruct the Operational
- 21 Environment to clear, erase] cryptographic keys and key material from volatile memory
- 22 when transitioning to a Compliant power saving state as defined by FPT_PWR_EXT.1
- 23 that meets the following: [a key destruction method specified in FCS_CKM.4(d)].
- 24 **Application Note:** In some cases, erasure of keys from volatile memory is only supported by
- 25 the Operational Environment, in which case the Operational Environment must expose a well-
- 26 documented mechanism or interface to invoke the memory clearing operation.
- 27 FCS_CKM.4(d) Cryptographic Key Destruction (Software TOE, 3rd Party Storage)
- 28 FCS CKM.4.1(d) Refinement: The TSF shall destroy cryptographic keys in accordance
- 29 with a specified cryptographic key destruction method [selection:
 - For volatile memory, the destruction shall be executed by a [selection:
- o <u>single overwrite consisting of [selection:</u>
 - a pseudo-random pattern using the TSF's RBG,
- 33 **■** zeroes,
- 34 *ones*,

30

32

35 ■ a new value of a key,

1 [assignment: some value that does not contain any CSP]], 2 o removal of power to the memory. 3 o destruction of reference to the key directly followed by a request for garbage 4 collection]; 5 For non-volatile storage that consists of the invocation of an interface provided by the underlying platform that [selection: 6 7 logically addresses the storage location of the key and performs a [selection: single, [assignment: ST author defined multi-pass]] overwrite consisting of 8 9 **[selection:** 10 a pseudo-random pattern using the TSF's RBG, 11 zeroes, 12 ones, a new value of a key, 13 [assignment: some value that does not contain any CSP]; 14 instructs the underlying platform to destroy the abstraction that represents the 15 16 key] 1 17 18 that meets the following: [no standard]. 19 **Application Note:** This SFR is FCS_CKM.4(d), to align with the numbering in the FDE EE 20 cPP. 21 The interface referenced in the requirement could take different forms, the most likely of 22 which is an application programming interface to an OS kernel. There may be various levels 23 of abstraction visible. For instance, in a given implementation the application may have 24 access to the file system details and may be able to logically address specific memory 25 locations. In another implementation the application may simply have a handle to a resource 26 and can only ask the platform to delete the resource. The level of detail to which the TOE has 27 access will be reflected in the TSS section of the ST. 28 Several selections allow assignment of a 'value that does not contain any CSP'. This means 29 that the TOE uses some other specified data not drawn from an RBG meeting FCS RBG EXT 30 requirements, and not being any of the particular values listed as other selection options. The 31 point of the phrase 'does not contain any CSP' is to ensure that the overwritten data is carefully 32 selected, and not taken from a general 'pool' that might contain current or residual data that 33 itself requires confidentiality protection. 34 FCS_CKM_EXT.4(a) Cryptographic Key and Key Material Destruction (Destruction 35 Timing) 36 FCS_CKM_EXT.4.1(a) The TSF shall destroy all keys and key material when no longer needed. 37 38 Application Note: Keys, including intermediate keys and key material that are no longer 39 needed are destroyed by using an approved method, FCS_CKM.4(d). Examples of keys are

- 1 intermediate keys, submasks, and BEV. There may be instances where keys or key material that
- 2 are contained in persistent storage are no longer needed and require destruction. Based on
- 3 their implementation, vendors will explain when certain keys are no longer needed. There are
- 4 multiple situations in which key material is no longer necessary, for example, a wrapped key
- 5 may need to be destroyed when a password is changed. However, there are instances when
- 6 keys are allowed to remain in memory, for example, a device identification key. If a PIN was
- 7 used for a smartcard, the TSF should ensure that the PIN was properly destroyed.
- 8 FCS_CKM_EXT.4(b) Cryptographic Key and Key Material Destruction (Power
- 9 *Management*)
- 10 FCS_CKM_EXT.4.1(b) Refinement: The TSF shall destroy all key material, BEV, and
- authentication factors stored in plaintext when transitioning to a Compliant power saving
- state as defined by FPT_PWR_EXT.1.
- 13 Application Note: The TOE may end up in a non-Compliant power saving state
- 14 indistinguishable from a Compliant power state (e.g. as result of sudden and/or unexpected
- 15 power loss). For those scenarios, the TOE or the Operational Environment guidance
- 16 documentation must provide procedure(s) to support destruction of key material (e.g.
- 17 automated reboot with memory clearing in early stages of the system's power-on sequence).
- 18 FCS_KYC_EXT.1 Key Chaining (Initiator)
- 19 **FCS_KYC_EXT.1.1** The TSF shall maintain a key chain of: [selection:
- one, using a submask as the BEV;
- <u>intermediate keys originating from one or more submask(s) to the BEV using the</u> following method(s): [selection:
 - o key derivation as specified in FCS_KDF_EXT.1,
 - o key wrapping as specified in FCS_COP.1(d),
 - o key combining as specified in FCS_SMC_EXT.1,
- o key transport as specified in FCS COP.1(e),
- o key encryption as specified in FCS_COP.1(g)]]
- 28 while maintaining an effective strength of [selection: 128 bits, 256 bits] for symmetric keys
- and an effective strength of [selection: not applicable, 112 bits, 128 bits, 192 bits, 256 bits]
- 30 for asymmetric keys.

23

24

- 31 **FCS_KYC_EXT.1.2** The TSF shall provide at least a [selection: 128 bit, 256 bit] BEV to
- 32 [assignment: one or more external entities] [selection:
- after the TSF has successfully performed the validation process as specified in FCS_VAL_EXT.1,
- without validation taking place].

- 1 Application Note: Key Chaining is the method of using multiple layers of encryption keys to
- 2 ultimately secure the BEV. The number of intermediate keys will vary from one (e.g., taking
- 3 the conditioned password authorization factor and directly using it as the BEV) to many. This
- 4 applies to all keys that contribute to the ultimate wrapping or derivation of the BEV; including
- 5 those in areas of protected storage (e.g. TPM stored keys, comparison values).
- 6 Multiple key chains to the BEV are allowed, as long as all chains meet the key chain
- 7 requirement.
- 8 The BEV is considered to be equivalent to keying material and therefore additional
- 9 checksums or similar values are not the BEV, even if they are sent with the BEV.
- 10 Once the ST author has selected a method to create the chain (either by deriving keys or
- 11 unwrapping them or encrypting keys or using RSA Key Transport), they pull the appropriate
- 12 requirement out of Appendix B. It is allowable for an implementation to use any or all methods.
- 13 For FCS_KYC_EXT.1.2, the validation process is defined in FCS_VAL_EXT.1, Appendix B. If
- 14 that selection is made by the ST author, then FCS_VAL_EXT.1 is included in the body of the
- 15 *ST*.
- 16 The method the TOE uses to chain keys and manage/protect them is described in the Key
- 17 *Management Description; see Appendix E for more information.*
- 18 FCS_SNI_EXT.1 Cryptographic Operation (Salt, Nonce, and Initialization Vector
- 19 *Generation*)
- 20 FCS_SNI_EXT.1.1 The TSF shall [selection: use no salts, use salts that are generated by a
- 21 [selection: DRBG as specified in FCS_RBG_EXT.1, DRBG provided by the host platform]].
- FCS_SNI_EXT.1.2 The TSF shall use [selection: no nonces, unique nonces with a minimum
- 23 size of [*64*] bits].
- 24 **FCS_SNI_EXT.1.3** The TSF shall create IVs in the following manner [selection:
- CBC: IVs shall be non-repeating and unpredictable;
- CCM: Nonce shall be non-repeating and unpredictable;
- XTS: No IV. Tweak values shall be non-negative integers, assigned consecutively,
- 28 <u>and starting at an arbitrary non-negative integer;</u>
- GCM: IV shall be non-repeating. The number of invocations of GCM shall not exceed
- 30 <u>2^32 for a given secret key</u>].
- 31 **Application Note:** This requirement covers several important factors the salt must be
- 32 random, but the nonces only have to be unique. FCS_SNI_EXT.1.3 specifies how the IV
- 33 should be handled for each encryption mode. CBC, XTS, and GCM are allowed for AES
- 34 encryption of the data. AES-CCM is an allowed mode for Key Wrapping.

5.4 Class: Security Management (FMT)

- 2 FMT_MOF.1 Management of Functions Behavior
- 3 **FMT_MOF.1.1** The TSF shall restrict the ability to [modify the behaviour of] the functions
- 4 [use of Compliant power saving state] to [authorized users].
- 5 **Application Note:** "Modify the behaviour of" refers to any change in how or when a Compliant
- 6 power state may occur. Only privileged users are allowed to enable or disable Compliant
- 7 power saving state(s) via modification of "use of Compliant power saving state" function.
- 8 FMT_SMF.1 Specification of Management Functions
- 9 **FMT_SMF.1.1 Refinement:** The TSF shall be capable of performing the following
- 10 management functions: [

1

12

16

- a) forwarding requests to change the DEK to the EE,
 - b) forwarding requests to cryptographically erase the DEK to the EE,
- 13 c) allowing authorized users to change authorization factors or set of authorization factors used,
- *d) initiate TOE firmware/software updates,*
 - e) [selection: no other functions, specify the power saving state properties, define the
 - allowable power saving states, generate authorization factors using the TSF RBG,
- 18 <u>configure authorization factors, configure cryptographic functionality, disable key</u> 19 <u>recovery functionality, securely update the public key needed for trusted update,</u>
- 20 configure the number of failed validation attempts required to trigger corrective
- 21 behavior, configure the corrective behavior to issue in the event of an excessive
- 22 <u>number of failed validation attempts, [assignment: other management functions</u>
- 23 provided by the TSF]].
- 24 Application Note: The intent of this requirement is to express the management capabilities that
- 25 the TOE possesses. This means that the TOE must be able to perform the listed functions. Item
- 26 (e) is used to specify functionality that may be included in the TOE, but is not required to
- 27 conform to the cPP. "Configure cryptographic functionality" could include key management
- 28 functions; for example, the BEV will be wrapped or encrypted, and the EE will need to unwrap
- 29 or decrypt the BEV. In item e, if no other management functions are provided (or claimed),
- 30 then "no other functions" should be selected.
- 31 Changing the DEK would require the data to be re-encrypted with the new DEK, but allows
- 32 the user the ability to generate new DEKs.
- 33 For the purposes of this document, key sanitization means to destroy the DEK, using one of the
- 34 approved destruction methods. In some implementations, changing the DEK could be the same
- 35 functionality as cryptographically erasing the DEK.

1 FMT_SMR.1 Security Roles

8

9

10

11

12

13 14

15

16

17

18 19

20 21

2223

24

25

- 2 **FMT_SMR.1.1** The TSF shall maintain the roles [authorized user].
- 3 **FMT_SMR.1.2** The TSF shall be able to associate users with roles.
- 4 5.5 Class: Protection of the TSF (FPT)
- 5 FPT_KYP_EXT.1 Protection of Key and Key Material
- 6 **FPT_KYP_EXT.1.1** The TSF shall [selection:
- 7 not store keys in non-volatile memory
 - only store keys in non-volatile memory when wrapped, as specified in FCS_COP.1(d), or encrypted, as specified in FCS_COP.1(g) or FCS_COP.1(e)
 - only store plaintext keys that meet any one of the following criteria [selection:
 - o the plaintext key is not part of the key chain as specified in FCS KYC EXT.1,
 - o the plaintext key will no longer provide access to the encrypted data after initial provisioning,
 - o the plaintext key is a key split that is combined as specified in FCS SMC EXT.1, and the other half of the key split is [selection:
 - wrapped as specified in FCS COP.1(d),
 - encrypted as specified in FCS COP.1(g) or FCS COP.1(e),
 - derived and not stored in non-volatile memory],
 - o the non-volatile memory the key is stored on is located in an external storage device for use as an authorization factor,
 - o the plaintext key is [selection:
 - used to wrap a key as specified in FCS_COP.1(d),
 - used to encrypt a key as specified in FCS_COP.1(g) or FCS_COP.1(e)] that is already [selection:
 - wrapped as specified in FCS COP.1(d),
 - encrypted as specified in FCS_COP.1(g) or FCS_COP.1(e)]]].
- 28 Application Note: The plaintext key storage in non-volatile memory is allowed for several
- 29 reasons. If the keys exist within protected memory that is not user accessible on the TOE or
- 30 *OE*, the only methods that allow it to play a security relevant role for protecting the BEV or
- 31 the DEK are if it is a key split or providing additional layers of wrapping or encryption on keys
- 32 that have already been protected.
- 33 FPT_PWR_EXT.1 Power Saving States
- 34 **FPT PWR EXT.1.1** The TSF shall define the following Compliant power saving states:
- [selection: choose at least one of: S3, S4, G2(S5), G3, [assignment: other power saving states]].

- 1 Application Note: Power saving states S3, S4, G2(S5), G3 are defined by the Advanced
- 2 Configuration and Power Interface (ACPI) standard.
- 3 FPT_PWR_EXT.2 Timing of Power Saving States
- 4 **FPT PWR EXT.2.1** For each Compliant power saving state defined in FPT PWR EXT.1.1,
- 5 the TSF shall enter the Compliant power saving state when the following conditions occur:
- 6 user-initiated request, [selection: shutdown, user inactivity, request initiated by remote
- 7 management system, [assignment: other conditions], no other conditions].
- 8 Application Note: If volatile memory is not cleared as part of an unexpected power shutdown
- 9 sequence then guidance documentation must define mitigation activities (e.g. how long users
- 10 should wait after an unexpected power-down before volatile memory can be considered
- 11 cleared).
- 12 FPT TUD EXT.1 Trusted Update
- 13 **FPT_TUD_EXT.1.1 Refinement:** The TSF shall provide [authorized users] the ability to
- query the current version of the TOE [selection: software, firmware] software/firmware.
- 15 **FPT TUD EXT.1.2 Refinement:** The TSF shall provide [authorized users] the ability to
- initiate updates to TOE [selection: software, firmware] software/firmware.
- 17 **FPT_TUD_EXT.1.3 Refinement:** The TSF shall verify updates to the TOE software using a
- 18 [digital signature as specified in FCS_COP.1(a)] by the manufacturer prior to installing
- 19 those updates.
- 20 Application Note: While this component requires the TOE to implement the update
- 21 functionality itself, it is acceptable to perform the cryptographic checks using functionality
- 22 available in the Operational Environment.

6. Security Assurance Requirements

- 2 This cPP identifies the Security Assurance Requirements (SARs) to frame the extent to which
- 3 the evaluator assesses the documentation applicable for the evaluation and performs
- 4 independent testing. Individual Evaluation Activities to be performed are specified in
- 5 Supporting Document (Mandatory Technical Document) Full Drive Encryption: Authorization
- 6 Acquisition, February 2019.
- 7 Note to ST authors: There is a selection in the ASE_TSS that must be completed. One
- 8 cannot simply reference the SARs in this cPP.
- 9 The general model for evaluation of TOEs against STs written to conform to this cPP is as
- 10 follows: after the ST has been approved for evaluation, the ITSEF will obtain the TOE,
- supporting environmental IT (if required), and the administrative/user guides for the TOE. The
- 12 ITSEF is expected to perform actions mandated by the Common Evaluation Methodology
- 13 (CEM) for the ASE and ALC SARs. The ITSEF also performs the Evaluation Activities
- 14 contained within the SD, which are intended to be an interpretation of the other CEM assurance
- requirements as they apply to the specific technology instantiated in the TOE. The Evaluation
- Activities that are captured in the SD also provide clarification as to what the developer needs
- 17 to provide to demonstrate the TOE is compliant with the cPP.

Table 3: TOE Security Assurance Requirements

Functional Class	Functional Components
	Conformance Claims (ASE_CCL.1)
	Extended Components Definition (ASE_ECD.1)
	ST Introduction (ASE_INT.1)
Security Target (ASE)	Security Objectives for the Operational Environment (ASE_OBJ.1)
	Stated Security Requirements (ASE_REQ.1)
	Security Problem Definition (ASE_SPD.1)
	TOE Summary Specification (ASE_TSS.1)
Development (ADV)	Basic Functional Specification (ADV_FSP.1)
Guidance Documents (AGD)	Operational User Guidance (AGD_OPE.1)
Guidance Documents (AGD)	Preparative Procedures (AGD_PRE.1)
Life Cycle Support (ALC)	Labeling of the TOE (ALC_CMC.1)
Life Cycle Support (ALC)	TOE CM Coverage (ALC_CMS.1)
Tests (ATE)	Independent Testing – Sample (ATE_IND.1)
Vulnerability Assessment (AVA)	Vulnerability Survey (AVA_VAN.1)

6.1 ASE: Security Target

- 21 The ST is evaluated as per ASE activities defined in the CEM. In addition, there may be
- 22 Evaluation Activities specified within the SD that call for necessary descriptions to be included
- in the TSS that are specific to the TOE technology type.
- 24 The SFRs in this cPP allow for conformant implementations to incorporate a wide range of
- 25 acceptable key management approaches as long as basic principles are satisfied. Given the
- criticality of the key management scheme, this cPP requires the developer to provide a detailed

19

20

18

- description of their key management implementation. This information can be submitted as an
- 2 appendix to the ST and marked proprietary, as this level of detailed information is not expected
- 3 to be made publicly available. See Appendix E for details on the expectation of the developer's
- 4 Key Management Description.
- 5 In addition, if the TOE includes a random bit generator Appendix D provides a description of
- 6 the information expected to be provided regarding the quality of the entropy.
- 7 **ASE_TSS.1.1C Refinement:** The TOE summary specification shall describe how the TOE
- 8 meets each SFR, including a proprietary Key Management Description (Appendix E), and
- 9 [selection: Entropy Essay, list of all of 3rd party software libraries (including version
- 10 <u>numbers</u>), 3rd party hardware components (including model/version numbers), no other
- 11 **cPP** specified proprietary documentation].

12 **6.2 ADV: Development**

- 13 The design information about the TOE is contained in the guidance documentation available
- 14 to the end user as well as the TSS portion of the ST, and any additional information required
- by this cPP that is not to be made public (e.g., Entropy Essay).

16 **6.2.1 Basic Functional Specification (ADV_FSP.1)**

- 17 The functional specification describes the TOE Security Functions Interfaces (TSFIs). It is not
- 18 necessary to have a formal or complete specification of these interfaces. Additionally, because
- 19 TOEs conforming to this cPP will may interfaces to the Operational Environment that are not
- 20 directly invoked by TOE users, there is little point specifying that such interfaces be described
- 21 in and of themselves since only indirect testing of such interfaces may be possible. For this
- 22 cPP, the Evaluation Activities for this family focus on understanding the interfaces presented
- 23 in the TSS in response to the functional requirements and the interfaces presented in the AGD
- 24 documentation. No additional "functional specification" documentation is necessary to satisfy
- 25 the Evaluation Activities specified in the SD.
- The Evaluation Activities in the SD are associated with the applicable SFRs; since these are
- 27 directly associated with the SFRs, the tracing in element ADV_FSP.1.2D is implicitly already
- done and no additional documentation is necessary.

6.3 AGD: Guidance Documentation

- The guidance documents will be provided with the ST. Guidance must include a description of
- 31 how the IT personnel verifies that the Operational Environment can fulfill its role for the
- 32 security functionality. The documentation should be in an informal style and readable by the
- 33 IT personnel.

- 34 Guidance must be provided for every operational environment that the product supports as
- 35 claimed in the ST. This guidance includes:
- instructions to successfully install the TSF in that environment; and

- instructions to manage the security of the TSF as a product and as a component of the larger operational environment; and
- Instructions to provide a protected administrative capability.
- 4 Guidance pertaining to particular security functionality must also be provided; requirements
- 5 on such guidance are contained in the Evaluation Activities specified in the SD.

6 6.3.1 Operational User Guidance (AGD OPE.1)

- 7 The operational user guidance does not have to be contained in a single document. Guidance
- 8 to users, administrators, and integrators can be spread among documents or web pages.
- 9 The developer should review the Evaluation Activities contained in the SD to ascertain the
- specifics of the guidance that the evaluator will be checking for. This will provide the necessary
- information for the preparation of acceptable guidance.

12 **6.3.2** Preparative Procedures (AGD_PRE.1)

- 13 As with the operational guidance, the developer should look to the Evaluation Activities to
- determine the required content with respect to preparative procedures.

15 **6.4 Class ALC: Life-cycle Support**

- 16 At the assurance level provided for TOEs conformant to this cPP, life-cycle support is limited
- 17 to end-user-visible aspects of the life-cycle, rather than an examination of the TOE vendor's
- development and configuration management process. This is not meant to diminish the critical
- role that a developer's practices play in contributing to the overall trustworthiness of a product;
- 20 rather, it is a reflection on the information to be made available for evaluation at this assurance
- 21 level.

22 6.4.1 Labelling of the TOE (ALC_CMC.1)

- 23 This component is targeted at identifying the TOE such that it can be distinguished from other
- 24 products or versions from the same vendor and can be easily specified when being procured by
- an end user. The evaluator performs the CEM work units associated with ALC_CMC.1

26 6.4.2 TOE CM Coverage (ALC_CMS.1)

- 27 Given the scope of the TOE and its associated evaluation evidence requirements, the evaluator
- performs the CEM work units associated with ALC_CMS.1.

29 **6.5** Class ATE: Tests

- 30 Testing is specified for functional aspects of the system as well as aspects that take advantage
- of design or implementation weaknesses. The former is done through the ATE IND family,
- 32 while the latter is through the AVA_VAN family. For this cPP, testing is based on advertised
- functionality and interfaces with dependency on the availability of design information. One of

- 1 the primary outputs of the evaluation process is the test report as specified in the following
- 2 requirements.

3 6.5.1 Independent Testing – Conformance (ATE_IND.1)

- 4 Testing is performed to confirm the functionality described in the TSS as well as the operational
- 5 guidance (includes "evaluated configuration" instructions). The focus of the testing is to
- 6 confirm that the requirements specified in Section 5 are being met. The Evaluation Activities
- 7 in the SD identify the specific testing activities necessary to verify compliance with the SFRs.
- 8 The evaluator produces a test report documenting the plan for and results of testing, as well as
- 9 coverage arguments focused on the platform/TOE combinations that are claiming conformance
- 10 to this cPP.

11 6.6 Class AVA: Vulnerability Assessment

- For the current generation of this cPP, the iTC is expected to survey open sources to discover
- what vulnerabilities have been discovered in these types of products and provide that content
- 14 into the AVA_VAN discussion. In most cases, these vulnerabilities will require sophistication
- beyond that of a basic attacker. This information will be used in the development of future
- 16 Protection Profiles.

17 **6.6.1** Vulnerability Survey (AVA_VAN.1)

- 18 Appendix A in the companion Supporting Document provides a guide to the evaluator in
- 19 performing a vulnerability analysis.

1 Appendix A: Optional Requirements

- 2 As indicated in the introduction to this cPP, the baseline requirements (those that must be
- 3 performed by the TOE) are contained in the body of this cPP. Additionally, there are two other
- 4 types of requirements specified in Appendices A and B.
- 5 The first type (in this Appendix) is requirements that can be included in the ST, but do not have
- 6 to be in order for a TOE to claim conformance to this cPP. The second type (in Appendix B) is
- 7 requirements based on selections in the body of the cPP: if certain selections are made, then
- 8 additional requirements in that appendix will need to be included in the body of the ST (e.g.,
- 9 cryptographic protocols selected in a trusted channel requirement).
- 10 Some of the requirements in this section are iterated, but since the ST author is responsible for
- incorporating the appropriate requirements from the appendices into the body of their ST, the
- 12 correct iteration numbering is left to the ST author.

13 A.1 Internal Cryptographic Implementation

- 14 As indicated in the body of this cPP, it is acceptable for the TOE to either directly implement
- cryptographic functionality that supports the drive encryption/decryption process, or to use that
- 16 functionality in the Operational Environment (for example, calling an Operating System's
- 17 cryptographic provider interface; a third-party cryptographic library; or a hardware
- 18 cryptographic accelerator). However, each one of these SFRs that can optionally be
- implemented by the Operational Environment are also considered to be 'selection-based' SFRs
- due to the fact that their functionality is contingent on the ST author make certain selections in
- 21 other SFRs. Because of this, these SFRs have been placed in Appendix B. Note however that
- 22 there is still an expectation that some of these functions may be provided by the Operational
- 23 Environment, in which case it is acceptable to omit the SFRs in question so long as the ST
- 24 author can provide evidence that the Operational Environment will include a cryptographic
- 24 author can provide evidence that the Operational Environment with include a cryptographic
- 25 interface to the TSF that allows for secure usage of these functions, and that the functions have
- been validated to the same level of rigor as is described in [SD].
- 27 If all of the cryptographic functionality is implemented by the TSF and the TOE does not rely
- on its Operational Environment to provide any cryptographic services, the ST author shall omit
- 29 OE.STRONG_ENVIRONMENT_CRYPTO and its corresponding assumption since the
- 30 environment does not need to satisfy the objective in this case.

31 A.2 TSF Self-Testing

- 32 In order to ensure that any cryptographic primitives provided by the TOE is functioning
- properly, it is necessary for the TSF to provide a self-test function that is used to verify their
- integrity. The ST author shall include the following SFR if the TSF includes FCS_RBG_EXT.1
- or any iteration of FCS_COP.1:

1 FPT_TST_EXT.1 TSF Testing

- 2 **FPT_TST_EXT.1.1** The TSF shall run a suite of the following self-tests [selection: during
- 3 initial start-up (on power on), at the conditions [before the function is first invoked]] to
- 4 demonstrate the correct operation of the TSF: [assignment: list of self-tests run by the TSF].
- 5 Application Note: The tests regarding cryptographic functions implemented in the TOE can
- 6 be deferred, as long as the tests are performed before the function is invoked.
- 7 If FCS_RBG_EXT.1 is implemented by the TOE and according to NIST SP 800-90, the
- 8 evaluator should verify that the TSS describes health tests that are consistent with section
- 9 11.3 of NIST SP 800-90.
- 10 If any FCS_COP functions are implemented by the TOE, the TSS should describe the known
- 11 answer self-tests for those functions.
- 12 The evaluator is expected to verify that the TSS describes, for some set of non-cryptographic
- 13 functions affecting the correct operation of the TSF, the method by which those functions are
- 14 tested. The TSS will describe, for each of these functions, the method by which correct
- operation of the function/component is verified. The evaluator should determine that all of
- 16 the identified functions/components are adequately tested on start-up.

Appendix B: Selection-Based Requirements

- 2 As indicated in the introduction to this cPP, the baseline requirements (those that must be
- 3 performed by the TOE or its underlying platform) are contained in the body of this cPP. There
- 4 are additional requirements based on selections in the body of the cPP: if certain selections are
- 5 made, then additional requirements below may need to be included.
- 6 Note that many of these selection-based SFRs could also be implemented by cryptographic
- 7 services in the TOE's Operational Environment. If this is the case, it is not necessary to include
- 8 the SFRs in question so long as the Operational Environment can be shown to provide
- 9 equivalent functionality.

10 B.1 Class: Cryptographic Support (FCS)

- 11 If FCS_VAL_EXT.1 is included in the ST, the evaluator shall add the following threat to the
- 12 ST:
- 13 (T.AUTHORIZATION_GUESSING) Threat agents may exercise host software to
- repeated guess authorization factors, such as passwords and pins. Successful guessing
- of the authorization factors may cause the TOE to release DEKs or otherwise put it in
- a state in which it discloses protected data to unauthorized users.
- 17 [FCS_VAL_EXT.1]
- Rationale: Only valid BEV's [FCS_VAL_EXT.1] are forwarded to the EE
- 19 [FCS_VAL_EXT.1]. The response to failed validation attempt [FCS_VAL_EXT.1]
- 20 mitigates the threat of successful authorization factor guessing.
- 21 FCS_CKM.1(a) Cryptographic Key Generation (Asymmetric Keys)
- 22 FCS_CKM.1.1(a) Refinement: The TSF shall generate asymmetric cryptographic keys in
- 23 accordance with a specified cryptographic key generation algorithm: [selection:
- RSA schemes using cryptographic key sizes of [selection: 2048-bit, 3072-bit, 4096-
- 25 bit] that meet the following: FIPS PUB 186-4, "Digital Signature Standard (DSS)",
- 26 *Appendix B.3*;
- ECC schemes using "NIST curves" of [selection: P-256, P-384, P-521] that meet
- 28 the following: FIPS PUB 186-4, "Digital Signature Standard (DSS)", Appendix
- 29 <u>**B.4**;</u>
- FFC schemes using cryptographic key sizes of [selection: 2048-bit, 3072-bit, 4096-
- bit] that meet the following: FIPS PUB 186-4, "Digital Signature Standard (DSS)",
- 32 *Appendix B.1*

- 1 and specified cryptographic key sizes [assignment: cryptographic key sizes] that meet the
- 2 following: [assignment: list of standards].
- 3 **Application Note:** Asymmetric keys may be used to "wrap" a key or submask. This SFR should
- be included by the ST author when making the appropriate selection in FCS_COP. 4
- 5 Asymmetric Keys may also be used for the key chain. Therefore, the ST author should select
- 6 FCS CKM.1(a), if Asymmetric key generation is used.
- 7 If the TOE acts as a receiver in the RSA key establishment scheme, the TOE does not need to
- implement RSA key generation. 8
- 9 For all schemes (RSA schemes, ECC schemes, FFC schemes), an RBG is needed to a) generate
- seeds for RSA and to b) generate private keys directly for ECC and FFC. So FCS_RBG_EXT.1 10
- is used together with this SFR. A hash algorithm is also required when the key pair generation 11
- 12 algorithm is selected based on either Appendix B.3.2 or B.3.5 of FIPS 186-4. So in such case,
- 13 FCS_COP.1(d) is used together with this SFR.
- 14 FCS CKM.1(b) Cryptographic Key Generation (Symmetric Keys)
- 15 FCS_CKM.1.1(b) Refinement: The TSF shall generate symmetric cryptographic keys using
- a Random Bit Generator as specified in FCS_RBG_EXT.1 and specified cryptographic key 16
- sizes [selection: 128 bit, 256 bit] that meet the following: [no standard]. 17
- Application Note: Symmetric keys may be used to generate keys along the key chain. 18
- 19 Therefore, the ST author should select FCS_CKM.1(b), if Symmetric key generation is used.
- 20 FCS COP.1(a) Cryptographic Operation (Signature Verification)
- FCS_COP.1.1(a) Refinement: The TSF shall perform [cryptographic signature services 21
- 22 (verification)] in accordance with a [selection:
- RSA Digital Signature Algorithm with a key size (modulus) of [selection: 2048-bit, 23 24 3072-bit, 4096-bit];
- 25 Elliptic Curve Digital Signature Algorithm with a key size of 256 bits or greater
- 26 1
- 27 that meet the following: [selection:
- FIPS PUB 186-4, "Digital Signature Standard (DSS)", Section 5.5, using PKCS #1 28
- 29 v2.1 Signature Schemes RSASSA-PSS and/or RSASSA-PKCS1-v1_5; ISO/IEC
- 30 9796-2, Digital signature scheme 2 or Digital Signature scheme 3, for RSA schemes

- FIPS PUB 186-4, "Digital Signature Standard (DSS)", Section 6 and Appendix D,
- 2 Implementing "NIST curves" [selection: P-256, P-384, P-521]; ISO/IEC 14888-3,
- 3 <u>Section 6.4, for ECDSA schemes</u>
- 4].
- 5 Application Note: The selection should be consistent with the overall strength of the algorithm
- 6 used for FCS COP.1(a) and quantum resistant recommendations. For example, SHA-256
- 7 should be chosen for 2048-bit RSA or ECC with P-256, SHA-384 should be chosen for 3072-
- 8 bit RSA, 4096-bit RSA, or ECC with P-384, and SHA-512 should be chosen for ECC with P-
- 9 521. The selection of the standard is made based on the algorithms selected.
- 10 FCS_COP.1(b) Cryptographic Operation (Hash Algorithm)
- 11 **FCS_COP.1.1(b) Refinement:** The TSF shall perform [cryptographic hashing services] in
- accordance with a specified cryptographic algorithm [selection: SHA-256, SHA-384, SHA-
- 13 <u>512</u>] and cryptographic key sizes [assignment: cryptographic key sizes] that meet the
- 14 following: [ISO/IEC 10118-3:2004].
- 15 Application Note: The selection should be consistent with the overall strength of the
- 16 algorithm used for FCS_COP.1(a) and quantum resistant recommendations. For example,
- 17 SHA-256 should be chosen for 2048-bit RSA or ECC with P-256, SHA-384 should be chosen
- 18 for 3072-bit RSA, 4096-bit RSA, or ECC with P-384, and SHA-512 should be chosen for ECC
- 19 *with P-521. The selection of the standard is made based on the algorithms selected.*
- 20 FCS COP.1(c) Cryptographic Operation (Keyed Hash Algorithm)
- 21 **FCS COP.1.1(c) Refinement:** The TSF shall perform cryptographic [keyed-hash message
- 22 authentication] in accordance with a specified cryptographic algorithm [selection: HMAC-
- 23 SHA-256, HMAC-SHA-384, HMAC-SHA-512] and cryptographic key sizes [assignment:
- 24 key size (in bits) used in HMAC that meet the following: [ISO/IEC 9797-2:2011, Section 7
- 25 "MAC Algorithm 2"].
- 26 Application Note: The key size [k] in the assignment falls into a range between L1 and L2
- 27 (defined in ISO/IEC 10118 for the appropriate hash function for example for SHA-256 L1 =
- 28 512, L2 = 256) where $L2 \le k \le L1$.
- 29 FCS_COP.1(d) Cryptographic Operation (Key Wrapping)
- 30 **FCS_COP.1.1(d) Refinement:** The TSF shall perform [key wrapping] in accordance with a
- 31 specified cryptographic algorithm [AES] in the following modes [selection: KW, KWP,
- 32 GCM, CCM] and the cryptographic key size [selection: 128 bits, 256 bits] that meet the
- following: [AES as specified in ISO/IEC 18033-3, [selection: NIST SP 800-38F, ISO/IEC]
- 34 *19772*, no other standards].

- 1 Application Note: This requirement is used in the body of the ST if the ST author chooses to
- 2 use key wrapping in the key chaining approach that is specified in FCS_KYC_EXT.1.
- 3 FCS_COP.1(e) Cryptographic Operation (Key Transport)
- 4 FCS_COP.1.1(e) Refinement: The TSF shall perform [key transport] in accordance with a
- 5 specified cryptographic algorithm [RSA in the following modes [selection: KTS-OAEP, KTS-
- 6 <u>KEM-KWS</u>] and the cryptographic key size [selection: 2048 bits, 3072 bits] that meet the
- 7 following: [NIST SP 800-56B, Revision 1].
- 8 Application Note: This requirement is used in the body of the ST if the ST author chooses to
- 9 use key transport in the key chaining approach that is specified in FCS_KYC_EXT.1.
- 10 FCS_COP.1(f) Cryptographic Operation (AES Data Encryption/Decryption)
- 11 **FCS_COP.1.1(f) Refinement:** The TSF shall perform [data encryption and decryption] in
- accordance with a specified cryptographic algorithm [AES used in [selection: CBC, GCM,
- 13 XTS] mode] and cryptographic key sizes [selection: 128 bits, 256 bits] that meet the
- 14 following: [AES as specified in ISO/IEC 18033-3, [selection: CBC as specified in ISO/IEC
- 15 10116, GCM as specified in ISO/IEC 19772, XTS as specified in IEEE 1619].
- 16 Application Note: The intent of this requirement in the context of this cPP is to provide a SFR
- 17 that expresses the appropriate symmetric encryption/decryption algorithms suitable for use in
- 18 the TOE. If the ST author incorporates the validation requirement (FCS_VAL_EXT.1) and
- 19 chooses to select the option to decrypt a known value and perform a comparison, this is the
- 20 requirement used to specify the algorithm, modes, and key sizes the ST author can choose from.
- 21 Or, this requirement is used in the body of the ST if the ST author chooses to use AES
- 22 encryption/decryption for protecting the keys as part of the key chaining approach that is
- 23 specified in FCS KYC EXT.1.
- When the XTS mode is selected, a cryptographic key of 256-bit or of 512-bit is allowed as
- 25 specified in IEEE 1619. XTS-AES key is divided into two AES keys of equal size for example,
- 26 AES-128 is used as the underlying algorithm, when 256-bit key and XTS mode are selected.
- 27 AES-256 is used when a 512-bit key and XTS mode are selected.
- 28 FCS_COP.1(g) Cryptographic Operation (Key Encryption)
- 29 **FCS COP.1.1(g) Refinement:** The TSF shall perform [key encryption and decryption] in
- accordance with a specified cryptographic algorithm [AES used in [selection: CBC, GCM]
- 31 *mode*] and cryptographic key sizes [selection: 128 bits, 256 bits] that meet the following:
- 32 [AES as specified in ISO/IEC 18033-3, [selection: CBC as specified in ISO/IEC 10116,
- 33 GCM as specified in ISO/IEC 19772].
- 34 Application Note: This requirement is used in the body of the ST if the ST author chooses to
- 35 use AES encryption/decryption for protecting the keys as part of the key chaining approach
- 36 that is specified in FCS_KYC_EXT.1.

1 FCS_KDF_EXT.1 Cryptographic Key Derivation

- 2 FCS_KDF_EXT.1.1 The TSF shall accept [selection: a RNG generated submask as specified
- 3 in FCS_RBG_EXT.1, a conditioned password submask, imported submask] to derive an
- 4 intermediate key, as defined in [selection:
 - NIST SP 800-108 [selection: KDF in Counter Mode, KDF in Feedback Mode, KDF in Double-Pipeline Iteration Mode],
 - NIST SP 800-132],

5

6 7

- 8 using the keyed-hash functions specified in FCS_COP.1(c), such that the output is at least of
- 9 equivalent security strength (in number of bits) to the BEV.
- 10 Application Note: This requirement is used in the body of the ST if the ST author chooses to
- 11 use key derivation in the key chaining approach that is specified in FCS_KYC_EXT.1.
- 12 This requirement establishes acceptable methods for generating a new random key or an
- existing submask to create a new key along the key chain.

14 FCS PCC EXT.1 Cryptographic Password Construct and Conditioning

- 15 FCS_PCC_EXT.1.1 A password used by the TSF to generate a password authorization factor
- shall enable up to [assignment: positive integer of 64 or more] characters in the set of {upper case
- 17 characters, lower case characters, numbers, and [assignment: other supported special
- characters] and shall perform Password-based Key Derivation Functions in accordance with a
- specified cryptographic algorithm HMAC-[selection: SHA-256, SHA-384, SHA-512], with
- 20 [assignment: positive integer of 1000 or more] iterations, and output cryptographic key sizes
- 21 [selection: 128 bits, 256 bits] that meet the following: [NIST SP 800-132].
- 22 Application Note: The password is represented on the host machine as a sequence of
- 23 characters whose encoding depends on the TOE and the underlying OS. This sequence must
- 24 be conditioned into a string of bits that forms the submask to be used as input into the key
- 25 chain. Conditioning can be performed using one of the identified hash functions or the process
- described in NIST SP 800-132; the method used is selected by the ST author. If 800-132
- 27 conditioning is specified, then the ST author fills in the number of iterations that are performed.
- 28 800-132 also requires the use of a pseudo-random function (PRF) consisting of HMAC with
- 29 an approved hash function. The ST author selects the hash function used which also includes
- 30 the appropriate requirements for HMAC.
- 31 FCS_RBG_EXT.1 Cryptographic Operation (Random Bit Generation)
- 32 **FCS_RBG_EXT.1.1** The TSF shall perform all deterministic random bit generation services
- in accordance with [selection: ISO/IEC 18031:2011, [NIST SP 800-90A]] using [selection:
- 34 <u>Hash_DRBG (any), HMAC_DRBG (any), CTR_DRBG (AES)</u>].
- 35 **FCS_RBG_EXT.1.2** The deterministic RBG shall be seeded by at least one entropy source
- that accumulates entropy from [selection:
- [assignment: number of software-based sources] software-based noise source(s),
- [assignment: number of hardware-based sources] hardware-based noise source(s)]

- with a minimum of [selection: 128 bits, 256 bits] of entropy at least equal to the greatest
- 2 security strength, according to ISO/IEC 18031:2011 Table C.1 "Security Strength Table for
- 3 Hash Functions", of the keys and hashes that it will generate.
- 4 Application Note: ISO/IEC 18031:2011 contains different methods of generating random
- 5 numbers; each of these, in turn, depends on underlying cryptographic primitives (hash
- 6 functions/ciphers). The ST author will select the function used and include the specific
- 7 underlying cryptographic primitives used in the requirement. While any of the identified hash
- 8 functions (SHA-256, SHA-384, SHA-512) are allowed for Hash_DRBG or HMAC_DRBG,
- 9 only AES-based implementations for CTR_DRBG are allowed. Table C.2 in ISO/IEC
- 10 18031:2011 provides an identification of Security strengths, Entropy and Seed length
- 11 requirements for the AES-128 and 256 Block Cipher.
- 12 The CTR_DRBG in ISO/IEC 18031:2011 requires using derivation function, whereas NIST
- 13 SP 800-90A does not. Either model is acceptable. In the first selection in FCS_RBG_EXT.1.1,
- 14 the ST author choses the standard to which the TSF is compliant.
- 15 In the first selection in FCS RBG EXT.1.2 the ST author fills in how many entropy sources
- are used for each type of entropy source they employ. It should be noted that a combination
- of hardware and software based noise sources is acceptable.
- 18 It should be noted that the entropy source is considered to be a part of the DRBG and if the
- 19 DRBG is included in the TOE, the developer is required to provide the entropy description
- 20 outlined in Appendix D. The documentation *and tests* required in the Evaluation Activity for
- 21 this element necessarily cover each source indicated in FCS_RBG_EXT.1.2. Individual
- 22 contributions to the entropy pool may be combined to provide the minimum amount of entropy
- 23 as long as the Entropy Documentation demonstrates that entropy from each of these individual
- 24 sources is generated independently.
- 25 FCS_SMC_EXT.1 Submask Combining
- FCS_SMC_EXT.1.1 The TSF shall combine submasks using the following method
- 28 [selection: exclusive OR (XOR), SHA-256, SHA-384, SHA-512] to generate an
- 29 [intermediary key or BEV].

- 30 **Application Note:** This requirement specifies the way that a product may combine the
- 31 various submasks by using either an XOR or an approved SHA-hash. The approved hash
- *functions are captured in FCS_COP.1(b).*
- 33 FCS VAL EXT.1 Validation
- 34 **FCS_VAL_EXT.1.1** The TSF shall perform validation of the [selection: submask,
- 35 <u>intermediate key, BEV</u>] using the following method(s): [selection:
 - key wrap as specified in FCS_COP.1(d);

- <u>hash the [selection: submask, intermediate key, BEV] as specified in [selection:</u>
- 2 FCS_COP.1(b), FCS_COP.1(c)] and compare it to a stored hashed [selection:
- 3 submask, intermediate key, BEV];
- decrypt a known value using the [selection: submask, intermediate key, BEV] as
- 5 specified in FCS_COP.1(f) and compare it against a stored known value]
- 6 FCS_VAL_EXT.1.2 The TSF shall require validation of the [BEV] prior to [forwarding the
- 7 BEV to the EE].
- 8 **FCS_VAL_EXT.1.3** The TSF shall [selection:
- perform a key sanitization of the DEK upon a [selection: configurable number,
 [assignment: ST author specified number]] of consecutive failed validation attempts,
- <u>institute a delay such that only [assignment: ST author specified number of attempts]</u>
 12 can be made within a 24 hour period,
- block validation after [assignment: ST author specified number of attempts] of
 consecutive failed validation attempts,
- require power cycle/reset the TOE after [assignment: ST author specified number of attempts] of consecutive failed validation attempts].
- 17 **Application Note:** The purpose of performing secure validation is to not expose any material
- that might compromise the submask(s). For the selections in FCS_VAL_EXT.1.1, the ST
- 19 author must clarify in the KMD which specific entities are referred to in this SFR if multiple
- 20 entities of a type exist.
- 21 The TOE validates the submask(s) (e.g., authorization factor(s)) prior to presenting the BEV
- 22 to the EE. When a password is used as an authorization factor, it is conditioned before any
- 23 attempts to validate. In cases where validation of the authorization factor(s) fails, the product
- 24 will not forward a BEV to EE.
- When the key wrap in FCS COP.1(d) is used, the validation is performed inherently.
- 26 The delay must be enforced by the TOE, but this requirement is not intended to address
- 27 attacks that bypass the product (e.g. attacker obtains hash value or "known" crypto value
- 28 and mounts attacks outside of the TOE, such as a third party password crackers). The
- 29 cryptographic functions (i.e., hash, decryption) performed are those specified in
- $FCS_COP.1(b)$, $FCS_COP.1(c)$, and $FCS_COP.1(f)$.
- 31 The ST author may need to iterate this requirement if multiple authentication factors are
- 32 used, and either different methods are used to validate, or in some cases one or more
- 33 *authentication factors may be validated, and one or more are not validated.*

Appendix C: Extended Component Definitions

- 2 This appendix contains the definitions for the extended requirements that are used in the cPP,
- 3 including those used in Appendices A and B.
- 4 Note that several of the extended requirements used for this cPP have dependencies on SFRs
- 5 that are iterated in the cPP (e.g. FCS_COP.1(d)). The reader is advised that the SFR names for
- 6 these dependencies may differ if the same extended components are used in other Protection
- 7 Profiles.

8 C.1 Background and Scope

- 9 This document provides a definition for all of the extended components used in this cPP. These
- 10 components are identified in the following table:

11 Table 4: Extended Components

Functional Class	Functional Components
	FCS_AFA_EXT Authorization Factor Acquisition
	FCS_CKM_EXT Cryptographic Key Management
	FCS_KDF_EXT Cryptographic Key Derivation
Cryptographic Support (FCS)	FCS_KYC_EXT Key Chaining
	FCS_PCC_EXT Cryptographic Password Construction and Conditioning
	FCS_RBG_EXT Cryptographic Operation (Random Bit Generation)
	FCS_SMC_EXT Submask Combining
	FCS_SNI_EXT Cryptographic Operation (Salt, Nonce, and Initialization
	Vector Generation)
	FCS_VAL_EXT Validation of Cryptographic Elements
	FPT_KYP_EXT Key and Key Material Protection
Protection of the TSF (FPT)	FPT_PWR_EXT Power Management
Trottetion of the 131 (171)	FPT_TST_EXT TSF Testing
	FPT_TUD_EXT Trusted Update

- 12 Note that several of the extended components define dependencies on iterated Part 2 SFRs that
- are defined in this cPP. This definition mandates that these dependencies be included in a PP
- that claims the SFR but it does not mandate that the dependent SFRs are defined using the same
- iteration identifiers (e.g. inclusion of FCS_KDF_EXT.1 does not require the dependent SFR
- 16 for keyed-hash message authentication to be identified specifically as FCS_COP.1(c), only that
- an FCS_COP.1 iteration exists and defines the same behavior as what this cPP defines as
- 18 FCS_COP.1(c)).

19 C.2 Extended Component Definitions

- 20 FCS_AFA_EXT Authorization Factor Acquisition
- 21 Family Behavior
- 22 Components in this family address the ability for the TOE to accept a variety of authorization
- 23 factors.

1 Component Leveling



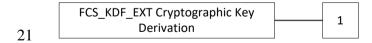
- 3 FCS_AFA_EXT.1, Authorization Factor Acquisition, requires authorization factors to be
- 4 accepted by the TOE.

- 5 FCS AFA EXT.2, Timing of Authorization Factor Acquisition, defines situations in which
- 6 the TOE is to accept authorization factors.
- 7 Management: FCS_AFA_EXT.1
- 8 The following actions could be considered for the management functions in FMT:
- Change the authorization factors to be used
- Generate external authorization factors using the TSF DRBG
- 11 Audit: FCS_AFA_EXT.1
- 12 There are no auditable events foreseen.
- 13 Management: FCS AFA EXT.2
- 14 There are no management activities foreseen.
- 15 Audit: FCS_AFA_EXT.2
- 16 There are no auditable events foreseen.
- 17 FCS_AFA_EXT.1 Authorization Factor Acquisition
- 18 Hierarchical to: No other components
- 19 Dependencies: No dependencies
- 20 **FCS_AFA_EXT.1.1** The TSF shall accept the following authorization factors: [selection:
- a submask derived from a password authorization factor conditioned as defined in FCS_PCC_EXT.1,
- an external Smartcard factor that is at least the same bit-length as the DEK, and is protecting a submask that is [selection: generated by the TOE (using the RBG as

1 specified in FCS_RBG_EXT.1), generated by the Host Platform] protected using RSA with key size [selection: 2048 bits, 3072 bits, 4096 bits], with user presence 2 3 proved by presentation of the smartcard and [selection: none, an OE defined PIN, 4 a configurable PIN], 5 an external USB token factor that is at least the same security strength as the BEV, and is providing a submask generated by the TOE, using the RBG as specified in 6 7 FCS RBG EXT.1, 8 an external USB token factor that is at least the same security strength as the BEV, 9 and is providing a submask generated by the Host Platform 10]. FCS AFA EXT.2 Authorization Factor Acquisition 11 12 Hierarchical to: No other components 13 Dependencies: FCS AFA EXT.1 Authorization Factor Acquisition, 14 FPT PWR EXT.1 Power Saving States 15 FCS AFA EXT.2.1 The TSF shall reacquire the authorization factor(s) specified in 16 FCS_AFA_EXT.1 upon transition from any Compliant power saving state specified in FPT PWR EXT.1 prior to permitting access to plaintext data. 17 18 FCS_CKM_EXT Cryptographic Key Management 19 **Family Behavior** 20 Cryptographic keys must be managed throughout their life cycle. This family is intended to support that lifecycle and consequently defines requirements for the following activities: 21 22 cryptographic key generation, cryptographic key distribution, cryptographic key access and 23 cryptographic key destruction. This family should be included whenever there are functional 24 requirements for the management of cryptographic keys. The creation of this family is necessary because CC Part 2 provides the ability to specify the 25 26 method of key destruction but does not define SFRs for the timing of key destruction or the ability to implement multiple key destruction methods. 27 28 **Component Leveling** FCS CKM EXT Cryptographic Key Management 29 30 FCS CKM EXT.4, Key and Key Material Destruction, requires the TSF to specify

circumstances when keys are destroyed (as opposed to the actual method of destruction, which

- 1 is defined in CC Part 2 as FCS_CKM.4). The number 4 was chosen to reflect the similarity
- 2 between the two SFRs.
- 3 Management: FCS_CKM_EXT.4
- 4 No specific management functions are identified.
- 5 Audit: FCS CKM EXT.4
- 6 There are no auditable events foreseen.
- 7 Management: FCS_CKM_EXT.4
- 8 No specific management functions are identified.
- 9 Audit: FCS_CKM_EXT.4
- 10 There are no auditable events foreseen.
- 11 FCS_CKM_EXT.4 Cryptographic Key and Key Material Destruction
- 12 Hierarchical to: No other components
- 13 Dependencies: No dependencies
- 14 FCS_CKM_EXT.4.1 The TSF shall destroy all keys and key material when no longer
- 15 needed.
- 16 FCS_KDF_EXT Cryptographic Key Derivation
- 17 Family Behavior
- 18 This family specifies the means by which an intermediate key is derived from a specified set
- 19 of submasks.
- 20 Component Leveling



- 22 FCS_KDF_EXT.1, Cryptographic Key Derivation, requires the TSF to derive intermediate
- 23 keys from submasks using the specified hash functions.
- 24 Management: FCS_KDF_EXT.1
- No specific management functions are identified.

- 1 Audit: FCS_KDF_EXT.1
- 2 There are no auditable events foreseen.
- 3 FCS_KDF_EXT.1 Cryptographic Key Derivation
- 4 Hierarchical to: No other components
- 5 Dependencies: FCS_COP.1(c) Cryptographic Operation (Keyed Hash Algorithm)
- 6 FCS_KDF_EXT.1.1 The TSF shall accept [selection: a RNG generated submask as specified
- 7 <u>in FCS_RBG_EXT.1</u>, a conditioned password submask, imported submask] to derive an
- 8 intermediate key, as defined in [selection:
 - NIST SP 800-108 [selection: KDF in Counter Mode, KDF in Feedback Mode, KDF in Double-Pipeline Iteration Mode],
 - NIST SP 800-132],
- using the keyed-hash functions specified in FCS COP.1(c), such that the output is at least of
- equivalent security strength (in number of bits) to the BEV.
- 14 FCS KYC EXT Key Chaining
- 15 Family Behavior

10

11

- 16 This family provides the specification to be used for using multiple layers of encryption keys
- to ultimately secure the protected data encrypted on the drive.
- 18 **Component Leveling**



- 20 FCS_KYC_EXT.1, Key Chaining (Initiator), requires the TSF to maintain a key chain for a
- 21 BEV that is provided to a component external to the TOE.
- 22 FCS KYC EXT.2, Key Chaining (Recipient), requires the TSF to be able to accept a BEV
- that is then chained to a DEK used by the TSF through some method.
- Note that this cPP does not include FCS_KYC_EXT.2; it is only included here to provide a
- complete definition of the FCS_KYC_EXT family.
- 26 Management: FCS KYC EXT.1
- No specific management functions are identified.

- 1 Audit: FCS_KYC_EXT.1
- 2 There are no auditable events foreseen.
- 3 Management: FCS_KYC_EXT.2
- 4 No specific management functions are identified.
- 5 Audit: FCS KYC EXT.2
- 6 There are no auditable events foreseen.
- 7 FCS_KYC_EXT.1 Key Chaining (Initiator)
- 8 Hierarchical to: No other components
- 9 Dependencies: FCS CKM.1(a) Cryptographic Key Generation (Asymmetric Keys),
- FCS_CKM.1(b) Cryptographic Operation (Symmetric Keys),
- FCS_COP.1(d) Cryptographic Operation (Key Wrapping), FCS_COP.1(e) Cryptographic Operation (Key Transport), FCS_COP.1(g) Cryptographic Operation (Key Encryption),
- FCS SMC EXT.1 Submask Combining,
- FCS_VAL_EXT.1 Validation
- 16 **FCS_KYC_EXT.1.1** The TSF shall maintain a key chain of: [selection:
- one, using a submask as the BEV;
 - intermediate keys generated by the TSF using the following method(s): [selection:
 - o asymmetric key generation as specified in FCS CKM.1(a),
- o symmetric key generation as specified in FCS_CKM.1(b)];
 - <u>intermediate keys originating from one or more submask(s) to the BEV using the</u> following method(s): [selection:
 - o key derivation as specified in FCS_KDF_EXT.1,
 - o key wrapping as specified in FCS_COP.1(d),
 - o key combining as specified in FCS_SMC_EXT.1,
- o key transport as specified in FCS COP.1(e),
- o key encryption as specified in FCS_COP.1(g)]]
- while maintaining an effective strength of [selection: 128 bits, 256 bits] for symmetric keys
- and an effective strength of [selection: not applicable, 112 bits, 128 bits, 192 bits, 256 bits]
- 30 for asymmetric keys.

19

21

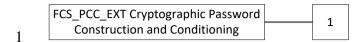
22

2324

- 31 **FCS KYC EXT.1.2** The TSF shall provide a at least [selection: 128 bit, 256 bit] BEV to
- 32 [assignment: one or more external entities] [selection:
- after the TSF has successfully performed the validation process as specified in
- FCS_VAL_EXT.1,

- without validation taking place].
- 2 Application Note: Key Chaining is the method of using multiple layers of encryption keys to
- 3 ultimately secure the BEV. The number of intermediate keys will vary from one (e.g., taking
- 4 the conditioned password authorization factor and directly using it as the BEV) to many. This
- 5 applies to all keys that contribute to the ultimate wrapping or derivation of the BEV;
- 6 including those in areas of protected storage (e.g. TPM stored keys, comparison values).
- 7 FCS_KYC_EXT.2 Key Chaining (Recipient)
- 8 Hierarchical to: No other components
- 9 Dependencies: No dependencies
- 10 **FCS_KYC_EXT.2.1** The TSF shall accept a BEV of at least [selection: 128 bits, 256 bits]
- 11 from [assignment: one or more external entities].
- 12 **FCS_KYC_EXT.2.2** The TSF shall maintain a chain of intermediary keys originating from
- the BEV to the DEK using the following method(s): [selection:
- asymmetric key generation as specified in FCS_CKM.1(a)
 - symmetric key generation as specified in FCS CKM.1(b)
- key derivation as specified in FCS_KDF_EXT.1,
- key wrapping as specified in FCS_COP.1(d),
- key transport as specified in FCS_COP.1(e),
- key encryption as specified in FCS COP.1(g)]
- while maintaining an effective strength of [selection: 128 bits, 256 bits] while maintaining an
- effective strength of [selection: 128 bits, 256 bits] for symmetric keys and an effective
- strength of [selection: not applicable, 112 bits, 128 bits, 192 bits, 256 bits] for asymmetric
- keys.

- 24 **Application Note:** Key Chaining is the method of using multiple layers of encryption keys to
- 25 ultimately secure the protected data encrypted on the drive. The number of intermediate keys
- 26 will vary from one (e.g., using the BEV as a key encrypting key (KEK)) to many. This
- 27 applies to all keys that contribute to the ultimate wrapping or derivation of the DEK;
- 28 including those in areas of protected storage (e.g. TPM stored keys, comparison values).
- 29 FCS_PCC_EXT Cryptographic Password Construction and Conditioning
- 30 Family Behavior
- 31 This family ensures that passwords used to produce the BEV are robust (in terms of their
- 32 composition) and are conditioned to provide an appropriate-length bit string.
- 33 Component Leveling



- 2 FCS PCC EXT.1, Cryptographic Password Construction and Conditioning, requires the TSF
- 3 to accept passwords of a certain composition and condition them appropriately.
- 4 Management: FCS PCC EXT.1
- 5 No specific management functions are identified.
- 6 Audit: FCS PCC EXT.1
- 7 There are no auditable events foreseen.
- 8 FCS_PCC_EXT.1 Cryptographic Password Construction and Conditioning
- 9 Hierarchical to: No other components
- 10 Dependencies: FCS_COP.1(c) Cryptographic Operation (Keyed Hash Algorithm)
- 11 **FCS_PCC_EXT.1.1** A password used by the TSF to generate a password authorization factor
- shall enable up to [assignment: positive integer of 64 or more] characters in the set of {upper case
- characters, lower case characters, numbers, and [assignment: other supported special
- characters] and shall perform Password-based Key Derivation Functions in accordance with a
- specified cryptographic algorithm HMAC-[selection: SHA-256, SHA-384, SHA-512], with
- 16 [assignment: positive integer of 1000 or more] iterations, and output cryptographic key sizes
- 17 [selection: 128 bits, 256 bits] that meet the following: [assignment: PBKDF recommendation or
- 18 *specification*].
- 19 FCS_RBG_EXT Random Bit Generation
- 20 Family Behavior
- 21 Components in this family address the requirements for random bit/number generation. This is
- a new family defined for the FCS class.
- 23 Component Leveling



- 25 FCS_RBG_EXT.1, Random Bit Generation, requires random bit generation to be performed
- in accordance with selected standards and seeded by an entropy source.
- 27 Management: FCS RBG EXT.1
- No specific management functions are identified.

1 Audit: FCS_RBG_EXT.1

- 2 The following actions should be auditable if FAU GEN Security audit data generation is
- 3 included in the PP/ST:
- Failure of the randomization process
- 5 FCS_RBG_EXT.1 Cryptographic Operation (Random Bit Generation)
- 6 Hierarchical to: No other components
- 7 Dependencies: FCS COP.1(b) Cryptographic Operation (Hash Algorithm),
- 8 FCS_COP.1(c) Cryptographic Operation (Keyed Hash Algorithm)
- 9 FCS RBG EXT.1.1 The TSF shall perform all deterministic random bit generation services
- in accordance with [selection: ISO/IEC 18031:2011, [assignment: other RBG standards]] using
- 11 [selection: Hash_DRBG (any), HMAC_DRBG (any), CTR_DRBG (AES)].
- 12 **FCS_RBG_EXT.1.2** The deterministic RBG shall be seeded by at least one entropy source
- that accumulates entropy from [selection:
- [assignment: number of software-based sources] software-based noise source(s),
 - [assignment: number of hardware-based sources] hardware-based noise source(s)]
- with a minimum of [selection: 128 bits, 256 bits] of entropy at least equal to the greatest
- security strength, according to ISO/IEC 18031:2011 Table C.1 "Security Strength Table for
- Hash Functions", of the keys and hashes that it will generate.
- 19 Application Note: ISO/IEC 18031:2011contains three different methods of generating
- 20 random numbers; each of these, in turn, depends on underlying cryptographic primitives
- 21 (hash functions/ciphers). The ST author will select the function used, and include the specific
- 22 underlying cryptographic primitives used in the requirement. While any of the identified hash
- 23 functions (SHA-256, SHA-384, SHA-512) are allowed for Hash_DRBG or HMAC_DRBG,
- 24 only AES-based implementations for CTR DRBG are allowed.
- 25 FCS_SMC_EXT Submask Combining
- **Family Behavior**

15

- 27 This family specifies the means by which submasks are combined, if the TOE supports more
- than one submask being used to derive or protect the BEV.
- 29 Component Leveling

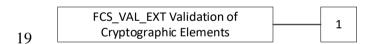
FCS_SMC_EXT Submask Combining 1

- 1 FCS_SMC_EXT.1, Submask Combining, requires the TSF to combine the submasks in a
- 2 predictable fashion.
- 3 Management: FCS_SMC_EXT.1
- 4 No specific management functions are identified.
- 5 Audit: FCS SMC EXT.1
- 6 There are no auditable events foreseen.
- 7 FCS SMC EXT.1 Submask Combining
- 8 Hierarchical to: No other components
- 9 Dependencies: FCS_COP.1(b) Cryptographic Operation (Hash Algorithm)
- 10 FCS SMC EXT.1.1 The TSF shall combine submasks using the following method
- 11 [selection: exclusive OR (XOR), SHA-256, SHA-384, SHA-512] to generate an [assignment:
- 12 types of keys].
- 13 FCS SNI EXT Cryptographic Operation (Salt, Nonce, and Initialization Vector
- 14 *Generation*)
- 15 Family Behavior
- 16 This family ensures that salts, nonces, and IVs are well formed.
- 17 Component Leveling



- 19 FCS_SNI_EXT.1, Cryptographic Operation (Salt, Nonce, and Initialization Vector
- 20 Generation), requires the generation of salts, nonces, and IVs to be used by the cryptographic
- 21 components of the TOE to be performed in the specified manner.
- 22 Management: FCS_SNI_EXT.1
- No specific management functions are identified.
- 24 Audit: FCS_SNI_EXT.1
- 25 There are no auditable events foreseen.
- 26 FCS_SNI_EXT.1 Cryptographic Operation (Salt, Nonce, and Initialization Vector
- 27 Generation)

- 1 Hierarchical to: No other components
- 2 Dependencies: FCS RBG EXT.1 Cryptographic Operation (Random Bit Generation)
- 3 **FCS_SNI_EXT.1.1** The TSF shall [selection: use no salts, use salts that are generated by
- 4 [selection: DRBG as specified in FCS_RBG_EXT.1, DRBG provided by the host platform]].
- 5 FCS SNI EXT.1.2 The TSF shall use [selection: no nonces, unique nonces with a minimum
- 6 <u>size of [64] bits].</u>
- 7 **FCS_SNI_EXT.1.3** The TSF shall create IVs in the following manner [selection:
- CBC: IVs shall be non-repeating and unpredictable;
- CCM: Nonce shall be non-repeating and unpredictable;
- XTS: No IV. Tweak values shall be non-negative integers, assigned consecutively, and starting at an arbitrary non-negative integer;
- GCM: IV shall be non-repeating. The number of invocations of GCM shall not exceed 2^32 for a given secret key].
- 14 FCS_VAL_EXT Validation of Cryptographic Elements
- 15 Family Behavior
- 16 This family specifies the means by which submasks and/or BEVs are determined to be valid
- prior to their use.
- 18 **Component Leveling**



- 20 FCS_VAL_EXT.1, Validation, requires the TSF to validate submasks and BEVs by one or
- 21 more of the specified methods.
- 22 Management: FCS_VAL_EXT.1
- No specific management functions are identified.
- 24 Audit: FCS VAL EXT.1
- 25 There are no auditable events foreseen.
- 26 FCS VAL EXT.1 Validation
- 27 Hierarchical to: No other components

1	Dependencies:	FCS_COP.1(b) Cryptographic Operation (Hash Algorithm),
2		FCS_COP.1(c) Cryptographic Operation (Keyed Hash Algorithm),
3		FCS_COP.1(d) Cryptographic Operation (Key Wrapping),
4		FCS_COP.1(f) Cryptographic Operation (AES Data
5		Encryption/Decryption)

- 6 FCS_VAL_EXT.1.1 The TSF shall perform validation of the [selection: submask,
- 7 intermediate key, BEV] using the following method(s): [selection:
- key wrap as specified in FCS_COP.1(d);
- hash the [selection: submask, intermediate key, BEV] as specified in [selection:
- 10 FCS_COP.1(b), FCS_COP.1(c)] and compare it to a stored hashed [selection:
- submask, intermediate key, BEV];
- <u>decrypt a known value using the [selection: submask, intermediate key, BEV] as</u> specified in FCS_COP.1(f) and compare it against a stored known value]
- 14 **FCS_VAL_EXT.1.2** The TSF shall require validation of the [selection: submask,
- 15 <u>intermediate key, BEV</u>] prior to [assignment: activity requiring validation].
- 16 **FCS_VAL_EXT.1.3** The TSF shall [selection:
- perform a key sanitization of the DEK upon a [selection: configurable number, 18 [assignment: ST author specified number]] of consecutive failed validation attempts,
 - <u>institute a delay such that only [assignment: ST author specified number of attempts]</u> can be made within a 24 hour period,
- block validation after [assignment: ST author specified number of attempts] of
 consecutive failed validation attempts,
- require power cycle/reset the TOE after [assignment: ST author specified number of attempts] of consecutive failed validation attempts].
- 25 FPT_KYP_EXT Key and Key Material Protection
- **Family Behavior**
- 27 This family requires that key and key material be protected if and when written to non-volatile
- storage.

20

29 Component Leveling



- 31 FPT_KYP_EXT.1, Protection of Key and Key Material, requires the TSF to ensure that no
- 32 plaintext key or key material are written to non-volatile storage.

- 1 **Management: FPT_KYP_EXT.1** 2 No specific management functions are identified. 3 **Audit: FPT_KYP_EXT.1** 4 There are no auditable events foreseen. 5 FPT KYP EXT.1 Protection of Key and Key Material 6 Hierarchical to: No other components 7 Dependencies: FCS COP.1(d) Cryptographic Operation (Key Wrapping). FCS COP.1(e) Cryptographic Operation (Key Transport), 8 9 FCS COP.1(g) Cryptographic Operation (Key Encryption), FCS KYC EXT.1 Key Chaining (Initiator), 10 FCS KYC EXT.2 Key Chaining (Recipient), 11 12 FCS_SMC_EXT.1 Submask Combining 13 **FPT_KYP_EXT.1.1** The TSF shall [selection: 14 • not store keys in non-volatile memory 15 • only store keys in non-volatile memory when wrapped, as specified in FCS COP.1(d), or encrypted, as specified in FCS COP.1(g) or FCS COP.1(e) 16 • only store plaintext keys that meet any one of the following criteria [selection: 17 o the plaintext key is not part of the key chain as specified in 18 FCS KYC EXT.1, 19 o the plaintext key will no longer provide access to the encrypted data after 20 21 initial provisioning, 22 o the plaintext key is a key split that is combined as specified in FCS SMC EXT.1, and the other half of the key split is [selection: 23 wrapped as specified in FCS_COP.1(d), 24 25 encrypted as specified in FCS_COP.1(g) or FCS_COP.1(e), 26 derived and not stored in non-volatile memory], o the non-volatile memory the key is stored on is located in an external storage 27 device for use as an authorization factor, 28 the plaintext key is [selection: 29 30 used to wrap a key as specified in FCS_COP.1(d), 31 used to encrypt a key as specified in FCS COP.1(g) or FCS COP.1(e)]
- 35 FPT PWR EXT Power Management

that is already [selection:

36 Family Behavior

32

33 34

encrypted as specified in FCS_COP.1(g) or FCS_COP.1(e)]]].

wrapped as specified in FCS COP.1(d),

- 1 This family defines secure behavior of the TSF when the TOE supports multiple power saving
- 2 states. The use of Compliant power saving states (i.e. power saving states that purge security-
- 3 relevant data upon entry) is essential for ensuring that state transitions cannot be used as attack
- 4 vectors to bypass TOE self-protection mechanisms.

5 Component Leveling



- 7 FPT_PWR_EXT.1, Power Saving States, defines the Compliant power saving states that are
- 8 implemented by the TSF.

- 9 FPT_PWR_EXT.2, Timing of Power Saving States, describes the situations that cause
- 10 Compliant power saving states to be entered.
- 11 Management: FPT_PWR_EXT.1
- 12 The following actions could be considered for the management functions in FMT:
- Enable or disable the use of individual power saving states
- Specify one or more power saving state configurations
- 15 Audit: FPT_PWR_EXT.1
- 16 There are no auditable events foreseen.
- 17 Management: FPT_PWR_EXT.2
- 18 There are no management activities foreseen.
- 19 **Audit: FPT_PWR_EXT.2**
- 20 The following actions should be auditable if FAU GEN Security audit data generation is
- 21 included in the PP/ST:
- Transition of the TSF into different power saving states
- 23 FPT_PWR_EXT.1 Authorization Factor Acquisition
- 24 Hierarchical to: No other components
- 25 Dependencies: No dependencies

- 1 **FPT_PWR_EXT.1.1** The TSF shall define the following Compliant power saving states:
- 2 [selection: choose at least one of: S3, S4, G2(S5), G3, [assignment: other power saving states]].
- 3 FPT PWR EXT.2 Authorization Factor Acquisition
- 4 Hierarchical to: No other components
- 5 Dependencies: FPT PWR EXT.1 Power Saving States
- 6 **FPT_PWR_EXT.2.1** For each Compliant power saving state defined in
- 7 FPT PWR_EXT.1.1, the TSF shall enter the Compliant power saving state when the
- 8 following conditions occur: user-initiated request, [selection: shutdown, user inactivity,
- 9 request initiated by remote management system, [assignment: other conditions], no other
- 10 conditions].
- 11 FPT_TST_EXT TSF Testing
- 12 Family Behavior
- 13 Components in this family address the requirements for self-testing the TSF for selected correct
- 14 operation.
- 15 Component Leveling



- 17 FPT_TST_EXT.1, TSF Testing, requires a suite of self-tests to be run during initial start-up in
- order to demonstrate correct operation of the TSF.
- 19 **Management: FPT_TST_EXT.1**
- 20 No specific management functions are identified.
- 21 Audit: FPT_TST_EXT.1
- 22 The following actions should be auditable if FAU_GEN Security audit data generation is
- 23 included in the PP/ST:
- Indication that TSF self-test was completed
- 25 FPT_TST_EXT.1 TSF Testing
- 26 Hierarchical to: No other components
- 27 Dependencies: No other components

- 1 **FPT_TST_EXT.1.1** The TSF shall run a suite of the following self-tests [selection: during
- 2 initial start-up (on power on), periodically during normal operation, at the request of the
- 3 authorized user, at the conditions [assignment: conditions under which self-tests should
- 4 occur] to demonstrate the correct operation of the TSF: [assignment: list of self-tests run by
- 5 the TSF].
- 6 FPT_TUD_EXT Trusted Update
- 7 Family Behavior
- 8 Components in this family address the requirements for updating the TOE firmware and/or
- 9 software.
- 10 **Component Leveling**



- 12 FPT_TUD_EXT.1, Trusted Update, requires the capability to be provided to update the TOE
- firmware and software, including the ability to verify the updates prior to installation.
- 14 Management: FPT_TUD_EXT.1
- 15 The following actions could be considered for the management functions in FMT:
- Ability to update the TOE and to verify the updates
- 17 Audit: FPT_TUD_EXT.1
- 18 The following actions should be auditable if FAU_GEN Security audit data generation is
- included in the PP/ST:
- Initiation of the update process.
- Any failure to verify the integrity of the update
- 22 FPT_TUD_EXT.1 Trusted Update
- 23 Hierarchical to: No other components
- 24 Dependencies: FCS_COP.1(a) Cryptographic Operation (Signature Verification),
- 25 FCS COP.1(b) Cryptographic Operation (Hash Algorithm)
- 26 **FPT_TUD_EXT.1.1** The TSF shall provide [assignment: list of subjects] the ability to query
- 27 the current version of the TOE software/firmware.

- 1 **FPT_TUD_EXT.1.2** The TSF shall provide [assignment: list of subjects] the ability to initiate
- 2 updates to TOE software/firmware.
- 3 **FPT_TUD_EXT.1.3** The TSF shall verify updates to the TOE software/firmware using a
- 4 [selection: digital signature, published hash] by the manufacturer prior to installing those
- 5 updates.

Appendix D: Entropy Documentation and Assessment

- 2 This is an optional appendix in the cPP, and only applies if the TOE is providing deterministic
- 3 random bit generation services, e.g. the ST claims FCS RBG EXT.1.
- 4 This appendix describes the required supplementary information for each entropy source used
- 5 by the TOE.
- 6 The documentation of the entropy source(s) should be detailed enough that, after reading, the
- 7 evaluator will thoroughly understand the entropy source and why it can be relied upon to
- 8 provide sufficient entropy. This documentation should include multiple detailed sections:
- 9 design description, entropy justification, operating conditions, and health testing. This
- documentation is not required to be part of the TSS in the public facing ST.

11 **D.1 Design Description**

- 12 Documentation shall include the design of each entropy source as a whole, including the
- interaction of all entropy source components. Any information that can be shared regarding the
- design should also be included for any third-party entropy sources that are included in the
- 15 product.

29

- 16 The documentation will describe the operation of the entropy source to include how entropy is
- produced, and how unprocessed (raw) data can be obtained from within the entropy source for
- testing purposes. The documentation should walk through the entropy source design indicating
- where the entropy comes from, where the entropy output is passed next, any post-processing
- of the raw outputs (hash, XOR, etc.), if/where it is stored, and finally, how it is output from the
- 21 entropy source. Any conditions placed on the process (e.g., blocking) should also be described
- in the entropy source design. Diagrams and examples are encouraged.
- 23 This design must also include a description of the content of the security boundary of the
- entropy source and a description of how the security boundary ensures that an adversary outside
- 25 the boundary cannot affect the entropy rate.
- 26 If implemented, the design description shall include a description of how third-party
- 27 applications can add entropy to the RBG. A description of any RBG state saving between
- 28 power-off and power-on shall be included.

D.2 Entropy Justification

- 30 There should be a technical argument for where the unpredictability in the source comes from
- and why there is confidence in the entropy source delivering sufficient entropy for the uses
- 32 made of the RBG output (by this particular TOE). This argument will include a description of
- the expected min-entropy rate (i.e. the minimum entropy (in bits) per bit or byte of source data)
- 34 and explain that sufficient entropy is going into the TOE randomizer seeding process. This
- 35 discussion will be part of a justification for why the entropy source can be relied upon to
- 36 produce bits with entropy.

The amount of information necessary to justify the expected min-entropy rate depends on the type of entropy source included in the product.

3 4

5

6 7 For developer provided entropy sources, in order to justify the min-entropy rate, it is expected that a large number of raw source bits will be collected, statistical tests will be performed, and the min-entropy rate determined from the statistical tests. While no particular statistical tests are required at this time, it is expected that some testing is necessary in order to determine the amount of min-entropy in each output.

8 9

- For third party provided entropy sources, in which the TOE vendor has limited access to the design and raw entropy data of the source, the documentation will indicate an estimate of the amount of min-entropy obtained from this third-party source. It is acceptable for the vendor to "assume" an amount of min-entropy, however, this assumption must be clearly stated in the documentation provided. In particular, the min-entropy estimate must be specified and the
- assumption included in the ST.
- Regardless of type of entropy source, the justification will also include how the DRBG is initialized with the entropy stated in the ST, for example by verifying that the min-entropy rate
- is multiplied by the amount of source data used to seed the DRBG or that the rate of entropy
- 19 expected based on the amount of source data is explicitly stated and compared to the statistical
- 20 rate. If the amount of source data used to seed the DRBG is not clear or the calculated rate is
- 21 not explicitly related to the seed, the documentation will not be considered complete.

22

33

The entropy justification shall not include any data added from any third-party application or from any state saving between restarts.

25 **D.3 Operating Conditions**

- 26 The entropy rate may be affected by conditions outside the control of the entropy source itself.
- For example, voltage, frequency, temperature, and elapsed time after power-on are just a few
- of the factors that may affect the operation of the entropy source. As such, documentation will
- 29 also include the range of operating conditions under which the entropy source is expected to
- 30 generate random data. Similarly, documentation shall describe the conditions under which the
- 31 entropy source is no longer guaranteed to provide sufficient entropy. Methods used to detect
- 32 failure or degradation of the source shall be included.

D.4 Health Testing

- More specifically, all entropy source health tests and their rationale will be documented. This
- will include a description of the health tests, the rate and conditions under which each health
- test is performed (e.g., at startup, continuously, or on-demand), the expected results for each
- 37 health test, TOE behavior upon entropy source failure, and rationale indicating why each test
- is believed to be appropriate for detecting one or more failures in the entropy source.

Appendix E: Key Management Description

- 2 The documentation of the product's encryption key management should be detailed enough
- 3 that, after reading, the evaluator will thoroughly understand the product's key management and
- 4 how it meets the requirements to ensure the keys are adequately protected. This documentation
- 5 should include an essay and diagram(s). This documentation is not required to be part of the
- 6 TSS it can be submitted as a separate document and marked as developer proprietary.
- 7 Essay:

16

17

18

19

20

21

22

23

24

25

26

27

28

29

30 31

32

33

34 35

36

37

- 8 The essay will provide the following information for all keys in the key chain:
- The purpose of the key
- If the key is stored in non-volatile memory
- How and when the key is protected
- How and when the key is derived
- The strength of the key
- When or if the key would be no longer needed, along with a justification.
- 15 The essay will also describe the following topics:
 - A description of all authorization factors that are supported by the product and how each factor is handled, including any conditioning and combining performed.
 - If validation is supported, the process for validation shall be described, noting what value is used for validation and the process used to perform the validation. It shall describe how this process ensures no keys in the key chain are weakened or exposed by this process.
 - The authorization process that leads to the ultimate release of the BEV. This section shall detail the key chain used by the product. It shall describe which keys are used in the protection of the BEV and how they meet the derivation, key wrap, or a combination of the two requirements, including the direct chain from the initial authorization to the BEV. It shall also include any values that add into that key chain or interact with the key chain and the protections that ensure those values do not weaken or expose the overall strength of the key chain.
 - The diagram and essay will clearly illustrate the key hierarchy to ensure that at no point the chain could be broken without a cryptographic exhaust or all of the initial authorization values and the effective strength of the BEV is maintained throughout the Key Chain.
 - A description of the data encryption engine, its components, and details about its implementation (e.g. for hardware: integrated within the device's main SOC or separate co-processor, for software: initialization of the product, drivers, libraries (if applicable), logical interfaces for encryption/decryption, and areas which are not encrypted (e.g. boot loaders, portions associated with the Master Boot Record (MBRs), partition tables, etc.)). The description should also include the data flow

- from the device's host interface to the device's persistent media storing the data, information on those conditions in which the data bypasses the data encryption engine (e.g. read-write operations to an unencrypted Master Boot Record area). The description should be detailed enough to verify all platforms to ensure that when the user enables encryption, the product encrypts all hard storage devices. It should also describe the platform's boot initialization, the encryption initialization process, and at what moment the product enables the encryption.
 - The process for destroying keys when they are no longer needed by describing the storage location of all keys and the protection of all keys stored in non-volatile memory.

11 Diagram:

- The diagram will include all keys from the initial authorization factor(s) to the BEV and any keys or values that contribute into the chain. It must list the cryptographic strength of each key and indicate how each key along the chain is protected with either Key Derivation or Key Wrapping (from the allowed options). The diagram should indicate the input used to derive or unwrap each key in the chain.
- A functional (block) diagram showing the main components (such as memories and processors) and the data path between, for hardware, the device's host interface and the device's persistent media storing the data, or for software, the initial steps needed for the activities the TOE performs to ensure it encrypts the storage device entirely when a user or administrator first provisions the product. The hardware encryption diagram shall show the location of the data encryption engine within the data path.
- The hardware encryption diagram shall show the location of the data encryption engine within the data path. The evaluator shall validate that the hardware encryption diagram contains enough detail showing the main components within the data path and that it clearly identifies the data encryption engine.

Appendix F: Glossary

Term	Meaning
Authorization Factor	A value that a user knows, has, or is (e.g. password, token, etc.) submitted to the TOE to establish that the user is in the community authorized to use the hard disk. This value is used in the derivation or decryption of the BEV and eventual decryption of the DEK. Note that these values may or may not be used to establish the particular identity of the user.
Assurance	Grounds for confidence that a TOE meets the SFRs [CC1].
Border Encryption Value	A value passed from the AA to the EE intended to link the key chains of the two components.
Key Sanitization	A method of sanitizing encrypted data by securely overwriting the key that was encrypting the data.
Data Encryption Key (DEK)	A key used to encrypt data-at-rest.
Full Drive Encryption	Refers to partitions of logical blocks of user accessible data as managed by the host system that indexes and partitions and an operating system that maps authorization to read or write data to blocks in these partitions. For the sake of this Security Program Definition (SPD) and cPP, FDE performs encryption and authorization on one partition, so defined and supported by the OS and file system jointly, under consideration. FDE products encrypt all data (with certain exceptions) on the partition of the storage device and permits access to the data only after successful authorization to the FDE solution. The exceptions include the necessity to leave a portion of the storage device (the size may vary based on implementation) unencrypted for such things as the Master Boot Record (MBR) or other AA/EE preauthentication software. These FDE cPPs interpret the term "full drive encryption" to allow FDE solutions to leave a portion of the storage device unencrypted so long as it contains no protected data.
Intermediate Key	A key used in a point between the initial user authorization and the DEK.
Host Platform	The local hardware and software the TOE is running on, and does not include any peripheral devices (e.g. USB devices) that may be connected to the local hardware and software.
Key Chaining	The method of using multiple layers of encryption keys to protect data. A top layer key encrypts a lower layer key which encrypts the data; this method can have any number of layers.
Key Encryption Key (KEK)	A key used to encrypt other keys, such as DEKs or storage that contains keys.
Key Material	Key material is commonly known as critical security parameter (CSP) data, and also includes authorization data, nonces, and metadata.
Key Release Key (KRK)	A key used to release another key from storage, it is not used for the direct derivation or decryption of another key.
Operating System (OS)	Software which runs at the highest privilege level and can directly control hardware resources.

Term	Meaning
Non-Volatile Memory	A type of computer memory that will retain information without power.
Powered-Off State	The device has been shut down.
Protected Data	This refers to all data on the storage device with the exception of a small portion required for the TOE to function correctly. It is all space on the disk a user could write data to and includes the operating system, applications, and user data. Protected data does not include the Master Boot Record or Pre-authentication area of the drive – areas of the drive that are necessarily unencrypted.
Submask	A submask is a bit string that can be generated and stored in a number of ways.
Target of Evaluation	A set of software, firmware and/or hardware possibly accompanied by guidance. [CC1]

See [CC1] for other Common Criteria abbreviations and terminology.

1 Appendix G: Acronyms

Acronym	Meaning	
AA	Authorization Acquisition	
AES	Advanced Encryption Standard	
BEV	Border Encryption Value	
BIOS	Basic Input Output System	
	* * * *	
CBC	Cipher Block Chaining Common Criteria	
CC		
CEM	Counter with CBC-Message Authentication Code	
CEM	Common Evaluation Methodology	
CPP	Collaborative Protection Profile	
DEK	Data Encryption Key	
DRBG	Deterministic Random Bit Generator	
DSS	Digital Signature Standard	
ECC	Elliptic Curve Cryptography	
ECDSA	Elliptic Curve Digital Signature Algorithm	
EE	Encryption Engine	
EEPROM	Electrically Erasable Programmable Read-Only Memory	
FIPS	Federal Information Processing Standards	
FDE	Full Drive Encryption	
FFC	Finite Field Cryptography	
GCM	Galois Counter Mode	
HMAC	Keyed-Hash Message Authentication Code	
HW	Hardware	
IEEE	Institute of Electrical and Electronics Engineers	
IT	Information Technology	
ITSEF	IT Security Evaluation Facility	
ISO/IEC	International Organization for Standardization / International Electrotechnical Commission	
IV	Initialization Vector	
KEK	Key Encryption Key	
KMD	Key Management Description	
KRK	Key Release Key	
MBR	Master Boot Record	
NIST	National Institute of Standards and Technology	
OS	Operating System	
PBKDF	Password-Based Key Derivation Function	
PRF	Pseudo Random Function	
RBG	Random Bit Generator	
RNG	Random Number Generator	
RSA	Rivest Shamir Adleman Algorithm	
SAR	Security Assurance Requirements	
SED	Self-Encrypting Drive	
SHA	Secure Hash Algorithm	
SFR	Security Functional Requirements	
ST	Security Target	
SPD	Security Problem Definition	
_~-~	1 10 10 10 10 10 10 10 10 10 10 10 10 10	

Acronym	Meaning
SPI	Serial Peripheral Interface
TOE	Target of Evaluation
TPM	Trusted Platform Module
TSF	TOE Security Functionality
TSS	TOE Summary Specification
USB	Universal Serial Bus
XOR	Exclusive or
XTS	XEX (XOR Encrypt XOR) Tweakable Block Cipher with Ciphertext Stealing

1 Appendix H: References

- 2 National Institute of Standards and Technology (NIST) Special Publication 800-38F,
- 3 Recommendation for Block Cipher Modes of Operation: Methods for Key Wrapping, National
- 4 Institute of Standards and Technology, December 2012.
- 5 National Institute of Standards and Technology (NIST) Special Publication 800-56B,
- 6 Recommendation for Pair-Wise Key Establishment Schemes Using Integer Factorization
- 7 Cryptography, National Institute of Standards and Technology, August 2009.
- 8 National Institute of Standards and Technology (NIST) Special Publication 800-88 Revision
- 9 1, Guidelines for Media Sanitization, National Institute of Standards and Technology,
- 10 December 2014.
- National Institute of Standards and Technology (NIST) Special Publication 800-90A,
- 12 Recommendation for Random Number Generation Using Deterministic Random Bit
- Generators, National Institute of Standards and Technology, January 2012.
- 14 National Institute of Standards and Technology (NIST) Special Publication 800-132,
- 15 Recommendation for Password-Based Key Derivation Part 1: Storage Applications, National
- 16 Institute of Standards and Technology, December 2010.
- 17 Federal Information Processing Standard Publication (FIPS-PUB) 186-4, Digital Signature
- 18 Standard (DSS), National Institute of Standards and Technology, July 2013.
- 19 International Organization for Standardization (ISO)/International Electrotechnical
- 20 Commission (IEC) 9796-2:2010 (3rd edition), Information technology Security techniques
- 21 Digital signature schemes giving message recovery, International Organization for
- 22 Standardization/International Electrotechnical Commission, 2010.
- 23 International Organization for Standardization (ISO)/International Electrotechnical
- 24 Commission (IEC) 9797-2:2011 (2nd edition), Information technology Security techniques
- 25 Message Authentication Codes (MACs) Part 2: Mechanisms using a dedicated hash-
- 26 function, International Organization for Standardization/International Electrotechnical
- 27 Commission, 2011.
- 28 International Organization for Standardization (ISO)/International Electrotechnical
- 29 Commission (IEC) 10116:2006 (3rd edition), Information technology Security techniques
- 30 Modes of operation for an n-bit block cipher, International Organization for
- 31 Standardization/International Electrotechnical Commission, 2006.
- 32 International Organization for Standardization (ISO)/International Electrotechnical
- Commission (IEC) 10118-3:2004 (3rd edition), Information technology Security techniques
- 34 Hash-functions Part 3: Dedicated hash-functions, International Organization for
- 35 Standardization/International Electrotechnical Commission, 2004.

- 1 International Organization for Standardization (ISO)/International Electrotechnical
- 2 Commission (IEC) 14888-3:2006 (2nd edition), Information technology Security techniques
- 3 —Digital signatures with appendix Part 3: Discrete logarithm based mechanisms,
- 4 International Organization for Standardization/International Electrotechnical Commission,
- 5 2006.
- 6 International Organization for Standardization (ISO)/International Electrotechnical
- 7 Commission (IEC) 18031:2011 (2nd edition), Information technology Security techniques
- 8 Random bit generation, International Organization for Standardization/International
- 9 Electrotechnical Commission, 2011.
- 10 International Organization for Standardization (ISO)/International Electrotechnical
- 11 Commission (IEC) 18033-3:2011 (3rd edition), Information technology Security techniques
- 12 Encryption algorithms Part 3: Block ciphers, International Organization for
- 13 Standardization/International Electrotechnical Commission, 2011.
- 14 International Organization for Standardization (ISO)/International Electrotechnical
- 15 Commission (IEC) 19772:2009, Information technology Security techniques Authenticated
- 16 encryption, International Organization for Standardization/International Electrotechnical
- 17 Commission, 2009.